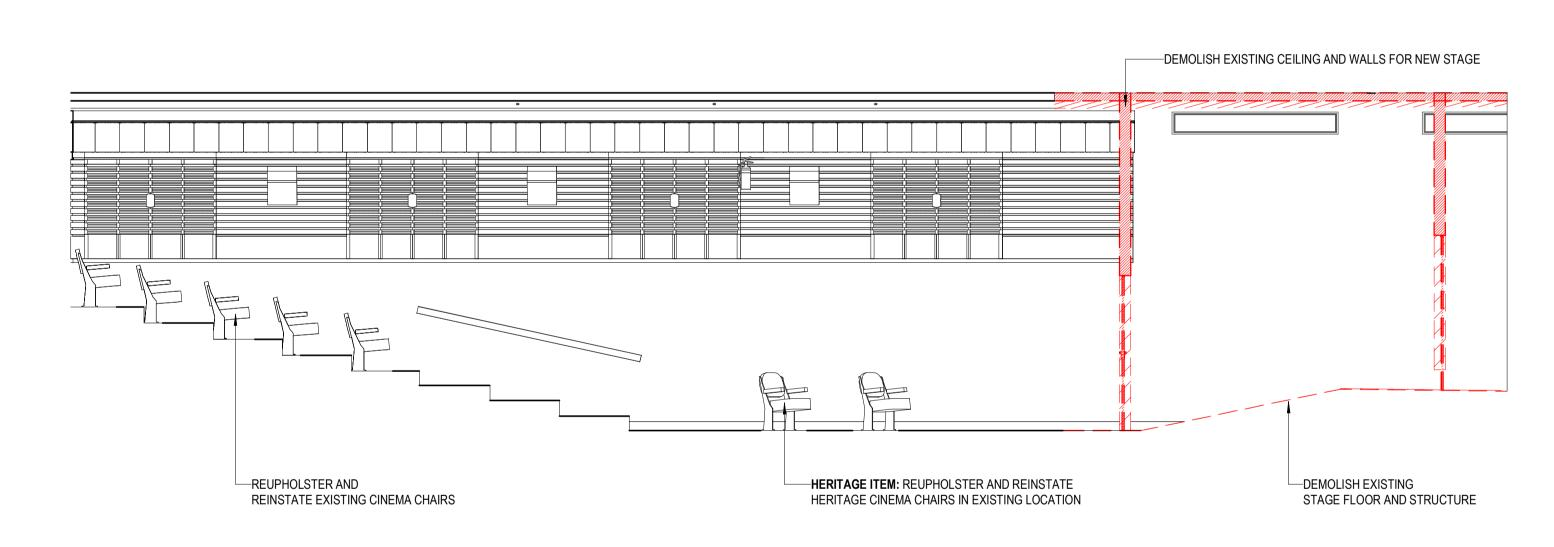


Demolition Elevation - Level 1 - Cinema 1 - 2

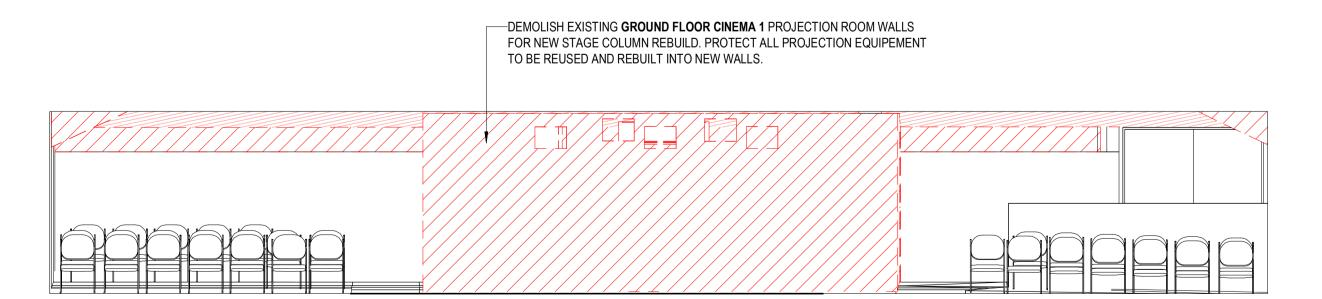


-HERITAGE ITEM: RETAIN AND PROTECT ART DECO PENDANT LIGHT AND EXISTING CEILING DETAILING. FULL DEMOLITION OF EXISTING STAGE, WALLS, FLOORING, STRUCTURE AND CURTAINS FOR NEW STAGE REBUILD.

Demolition Elevation - Level 1 - Cinema 1 - 4 \01-A0715/

## Demolition Elevation - Level 1 - Cinema 1 - 3

\01-A0715/



DEMOLITION ELEVATION - LEVEL 1 - CINEMA 1 - 5 \01-A0710/ 1:50

**LEGEND - DEMOLITION WORKS** CODE DESCRIPTION

DEMOLISHED AREA DEMOLISHED ELEMENT EXISTING WALL **EXISTING SLAB** SLAB STEP

DEMOLISHED DOOR & FRAME, MAKE GOOD SURFACE AFFECTED 'ANYTHING PREFIXED WITH e DENOTES EXISTING'

CONFIRM ON SITE TO BE CONFIRMED TBC FFL 3700

REDUCED OR RELATIVE LEVEL ABOVE FINISHED FLOOR LEVEL EXISITNG STRUCTURAL FLOOR LEVEL EXISTING FINISHED FLOOR LEVEL STRUCTURAL FLOOR LEVEL FINISHED FLOOR LEVEL

## 1. CONTRACTOR & SUB-CONTRACTORS TO ALLOW TO MAKE GOOD ALL SUBSTRATE ELEMENTS & PREPARE

**GENERAL NOTES - DEMOLITION** 

- SUBSTRATE TO ACCEPT NEW FITTINGS, FIXYURES & FINISHES.
- 2. REFER TO GENERAL NOTES ON KEY PLAN FOR REFERENCE INFORMATION.
- 3. MAKE GOOD ALL AFFECTED SURFACES & FINISHES INCLUDING ITEMS MARKED FOR REMOVAL &/OR RELOCATION

4. CONTRACTOR & SUB-CONTRACTORS

- TO VERIFY ALL DIMENSIONS & CONFIRM ON SITE CONDITIONS RELATING TO ALL DIMENSIONS PRIOR TO COMMENCEMENT - DO NOT SCALE FROM DRAWING
- 5. SHOP DRAWINGS ARE TO BE SUPPLIED TO THE RELEVANT PARTIES & CONSULTANTS FOR REVIEW & APPROVAL PRIOR TO THE COMMENCEMENT OF ANY WORKS
- 6. THIS DRAWING IS TO BE READ IN CONJUNCTION WITH ALL ASSOCIATED SPECIFICATIONS, SCHEDULES & CONTRACT DOCUMENTS

7. STATE HERITAGE LISTED PROJECT, DATE 03/11/2023 ACTED IS TO ENSURE ALL DER ISSUE DRAWN REQUIRED APPROVALS ARE IN PLACE. **REASON FOR ISSUE** Demolition Elevation - Level 1 -Drawings Prefixed With **01-A####** = 'STAGE 1' Victor Harbor Arts and Cultural **Victor Harbor Council** 22/11/2022 4 WIP issue for costing ALL DIMENSIONS ARE IN MILLIMETERS. DO NOT SCALE DURING DEMONENSHRE TO PROTECT REV.

ALL EXISTING FITTINGS AND SIVELIDES.

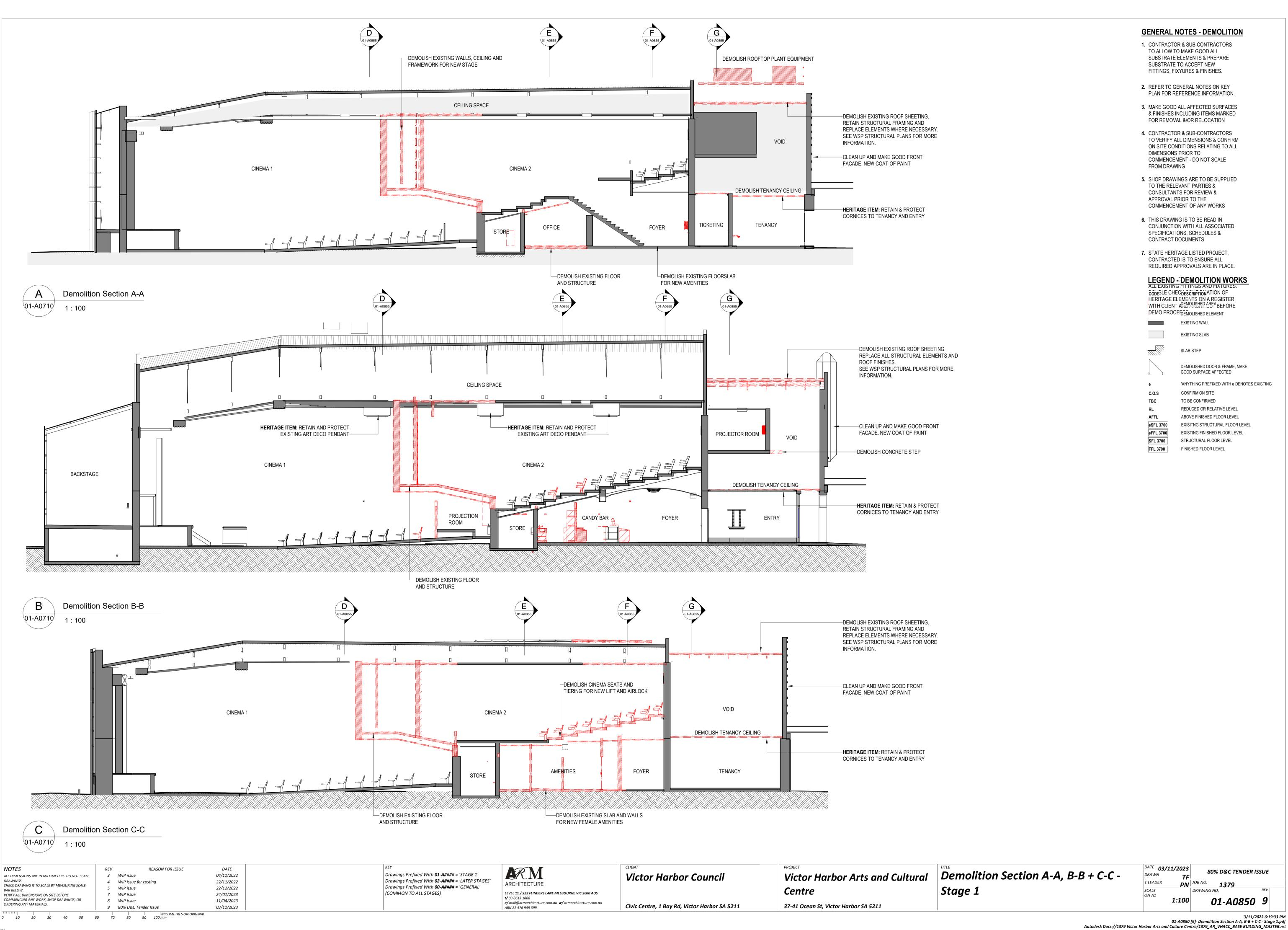
DEMONENSHRE TO PROTECT REV.

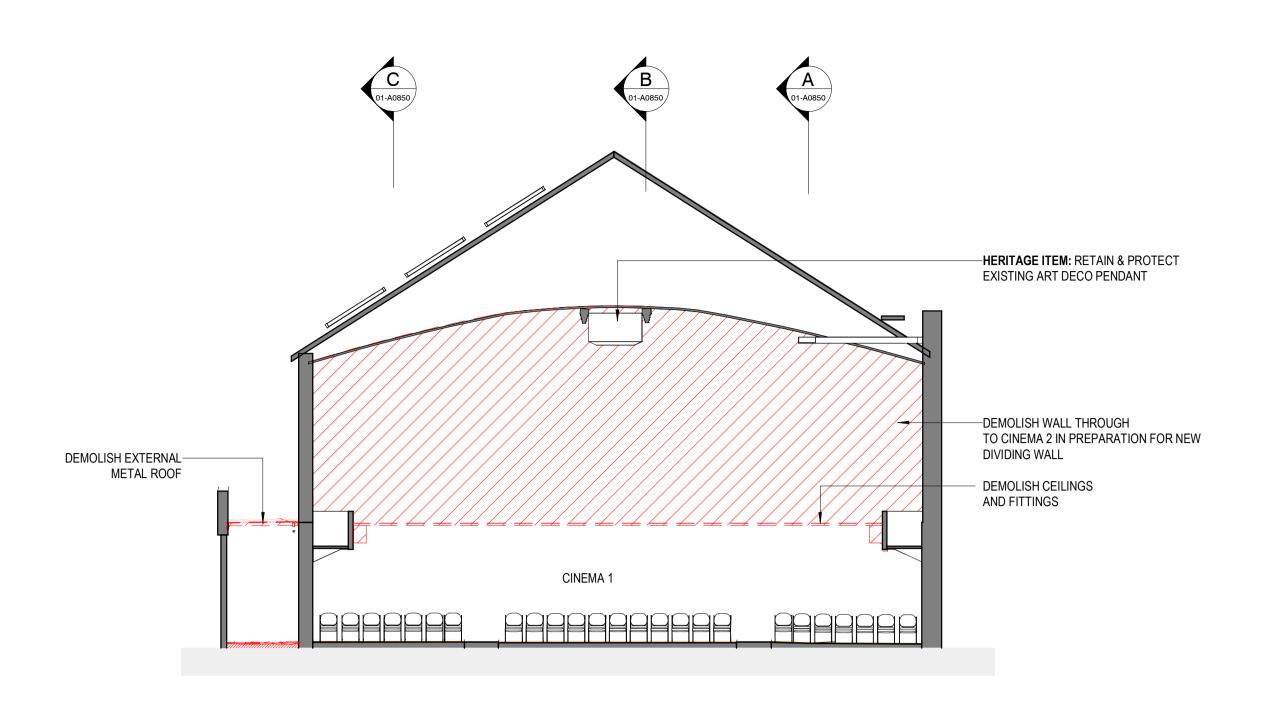
ALL EXISTING FITTINGS AND SIVELIDES.

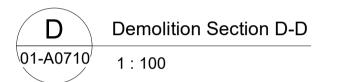
DEMONENSHRE TO PROTECT REV.

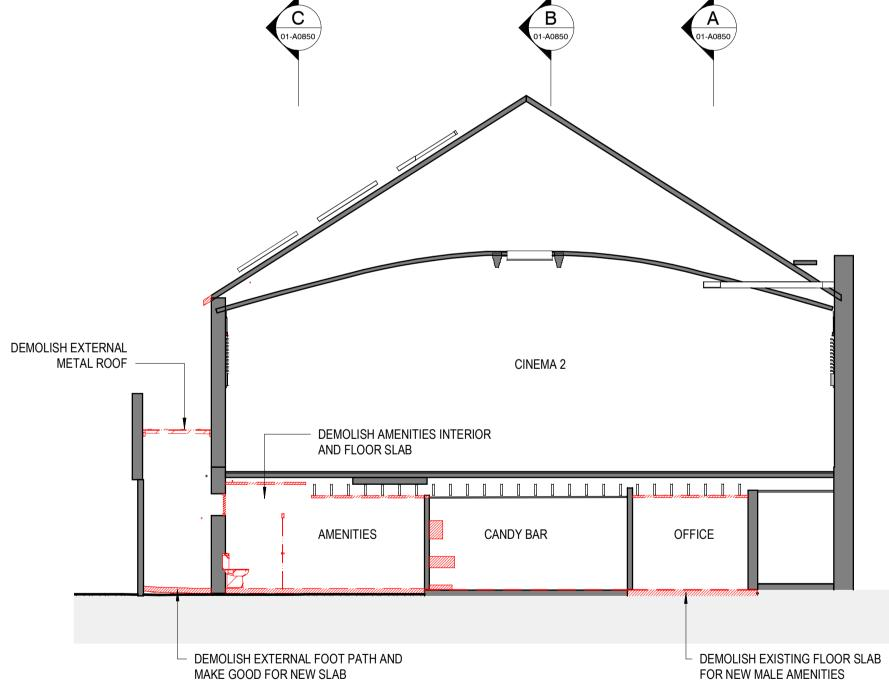
ALL EXISTING FITTINGS AND SIVELIDES. DRAWINGS.
CHECK DRAWING IS TO SCALE BY MEASURING SCALE Drawings Prefixed With **02-A####** = 'LATER STAGES' 5 WIP issue 22/12/2022 T.LEADER ARCHITECTURE Drawings Prefixed With **00-A####** = 'GENERAL' 7 WIP issue 24/01/2023 Cinema 1 Centre BAR BELOW. (COMMON TO ALL STAGES) LEVEL 11 / 522 FLINDERS LANE MELBOURNE VIC 3000 AUS VERIFY ALL DIMENSIONS ON SITE BEFORE 8 WIP issue 11/04/2023 t/ 03 8613 1888 COMMENCING ANY WORK, SHOP DRAWINGS, OR 9 80% D&C Tender Issue 03/11/2023 e/ mail@armarchitecture.com.au w/ armarchitecture.com.au ORDERING ANY MATERIALS. Civic Centre, 1 Bay Rd, Victor Harbor SA 5211 37-41 Ocean St, Victor Harbor SA 5211 HERITAGE ELEMEINTO ON A REGISTER ABN 22 476 949 399 0 10 20 30 40 50 60 70 80 90 100 mm WITH CLIENT AND ARCHITECT BEF1972623 6:19:22 PM DEMOSTROE DESCRIPTION DE LA COMPANSION DEL COMPANSION DE LA COMPANSION DE LA COMPANSION DEL COMPANSION DEL COMPANSION DE LA COMPANSION DE LA COMPANSION DE LA COMPANSION DEL COMPANSION DEL COMPANSION DE LA COMPANSION DE LA COMPANSION DEL COMPAN

A1 841 x 594



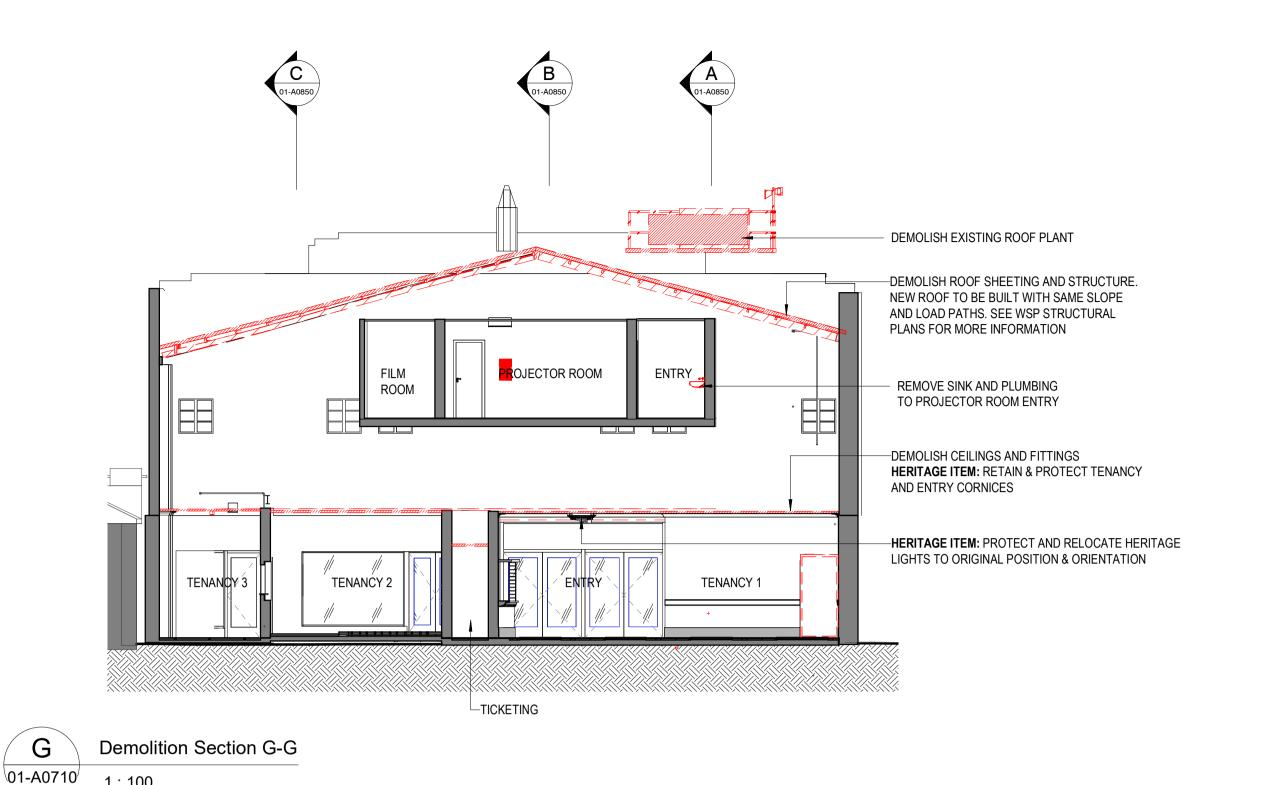


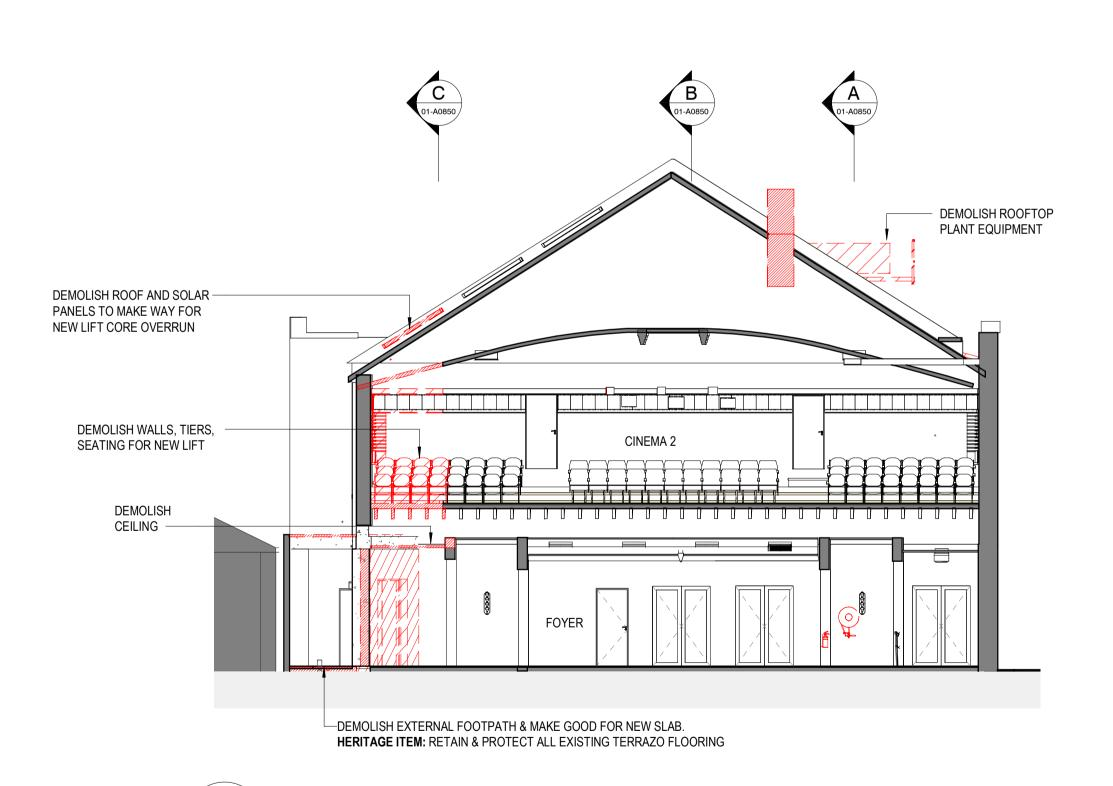






9 80% D&C Tender Issue





REASON FOR ISSUE Drawings Prefixed With **01-A####** = 'STAGE 1' 04/11/2022 3 WIP issue ALL DIMENSIONS ARE IN MILLIMETERS. DO NOT SCALE DRAWINGS.
CHECK DRAWING IS TO SCALE BY MEASURING SCALE Drawings Prefixed With **02-A####** = 'LATER STAGES' 4 WIP issue for costing 22/11/2022 Drawings Prefixed With **00-A####** = 'GENERAL' 5 WIP issue 22/12/2022 BAR BELOW. (COMMON TO ALL STAGES) VERIFY ALL DIMENSIONS ON SITE BEFORE 24/01/2023 COMMENCING ANY WORK, SHOP DRAWINGS, OR 11/04/2023 8 WIP issue

03/11/2023

ARCHITECTURE LEVEL 11 / 522 FLINDERS LANE MELBOURNE VIC 3000 AUS t/ 03 8613 1888 e/ mail@armarchitecture.com.au w/ armarchitecture.com.au ABN 22 476 949 399

\01-A0710

**Victor Harbor Council** 

Civic Centre, 1 Bay Rd, Victor Harbor SA 5211

Demolition Section F-F

Victor Harbor Arts and Cultural Centre 37-41 Ocean St, Victor Harbor SA 5211

**Demolition Section D-D, E-E + F-F -**Stage 1

80% D&C TENDER ISSUE T.LEADER SCALE ON A1

**GENERAL NOTES - DEMOLITION** 

1. CONTRACTOR & SUB-CONTRACTORS TO ALLOW TO MAKE GOOD ALL SUBSTRATE ELEMENTS & PREPARE SUBSTRATE TO ACCEPT NEW FITTINGS, FIXYURES & FINISHES.

2. REFER TO GENERAL NOTES ON KEY PLAN FOR REFERENCE INFORMATION.

3. MAKE GOOD ALL AFFECTED SURFACES & FINISHES INCLUDING ITEMS MARKED FOR REMOVAL &/OR RELOCATION

4. CONTRACTOR & SUB-CONTRACTORS

COMMENCEMENT - DO NOT SCALE

5. SHOP DRAWINGS ARE TO BE SUPPLIED TO THE RELEVANT PARTIES & CONSULTANTS FOR REVIEW &

COMMENCEMENT OF ANY WORKS

CONJUNCTION WITH ALL ASSOCIATED

LEGEND -DEMOLITION WORKS

CODEBLE CHECHESCRIPTIONATION OF

DEMO PROCEDEMOLISHED ELEMENT

HERITAGE ELEMENTS ON A REGISTER WITH CLIENT ADEMOLISHED AREA BEFORE

**EXISTING WALL** 

EXISTING SLAB

CONFIRM ON SITE

TO BE CONFIRMED

FINISHED FLOOR LEVEL

REDUCED OR RELATIVE LEVEL ABOVE FINISHED FLOOR LEVEL

EXISITNG STRUCTURAL FLOOR LEVEL EXISTING FINISHED FLOOR LEVEL STRUCTURAL FLOOR LEVEL

DEMOLISHED DOOR & FRAME, MAKE GOOD SURFACE AFFECTED

'ANYTHING PREFIXED WITH e DENOTES EXISTING'

SLAB STEP

C.O.S

TBC

AFFL

FFL 3700

6. THIS DRAWING IS TO BE READ IN

SPECIFICATIONS, SCHEDULES &

7. STATE HERITAGE LISTED PROJECT, CONTRACTED IS TO ENSURE ALL REQUIRED APPROVALS ARE IN PLACE.

DIMENSIONS PRIOR TO

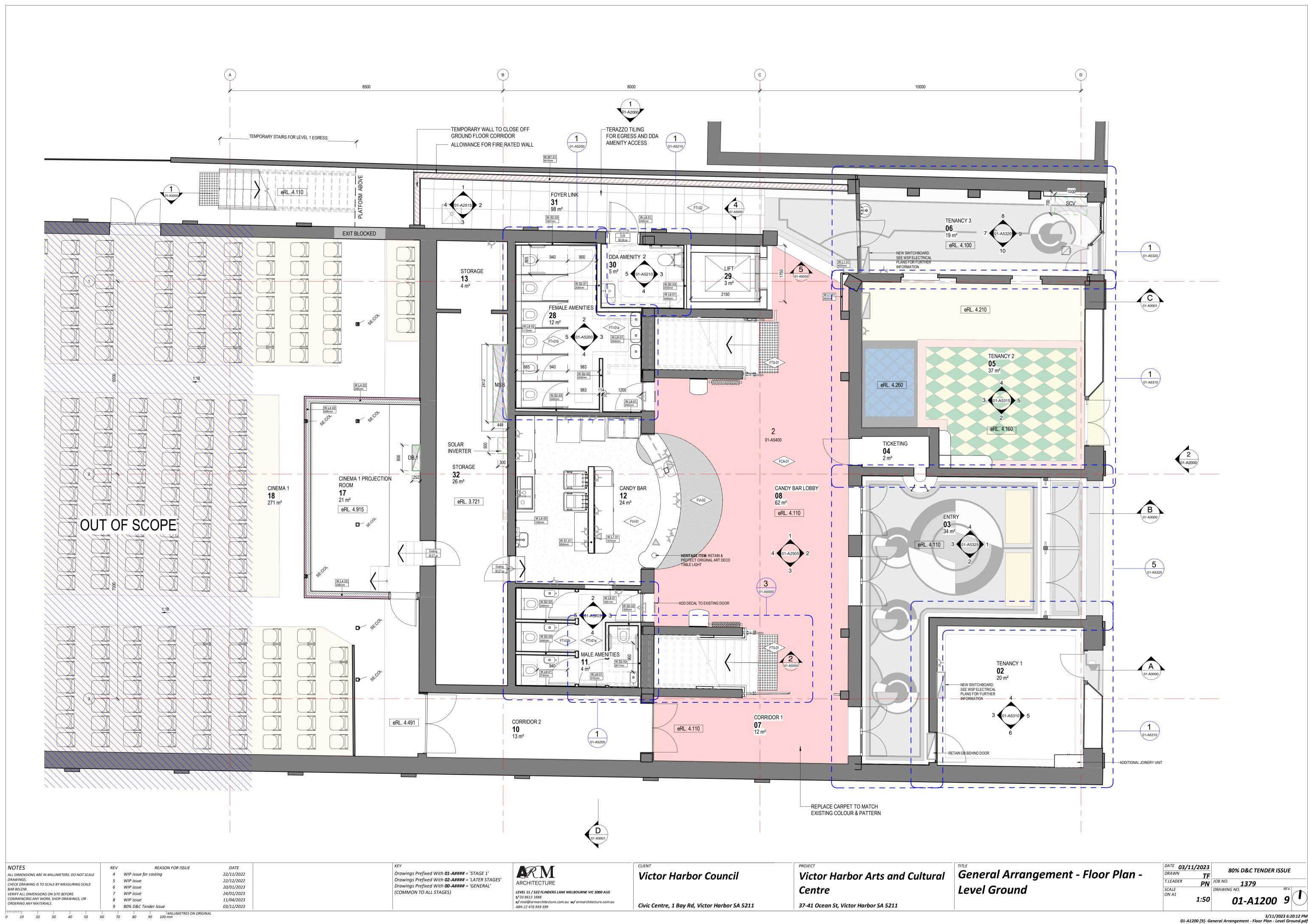
APPROVAL PRIOR TO THE

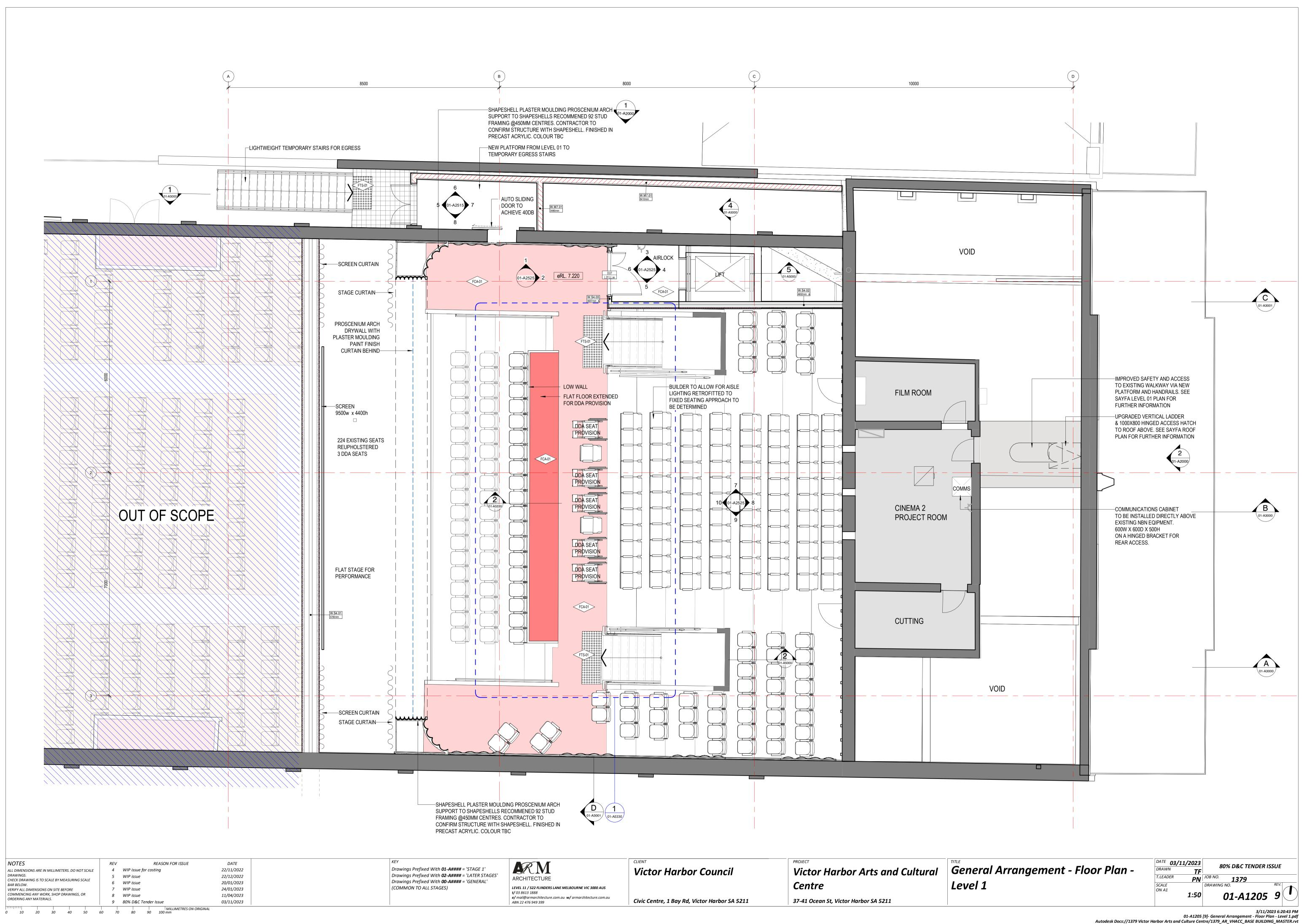
CONTRACT DOCUMENTS

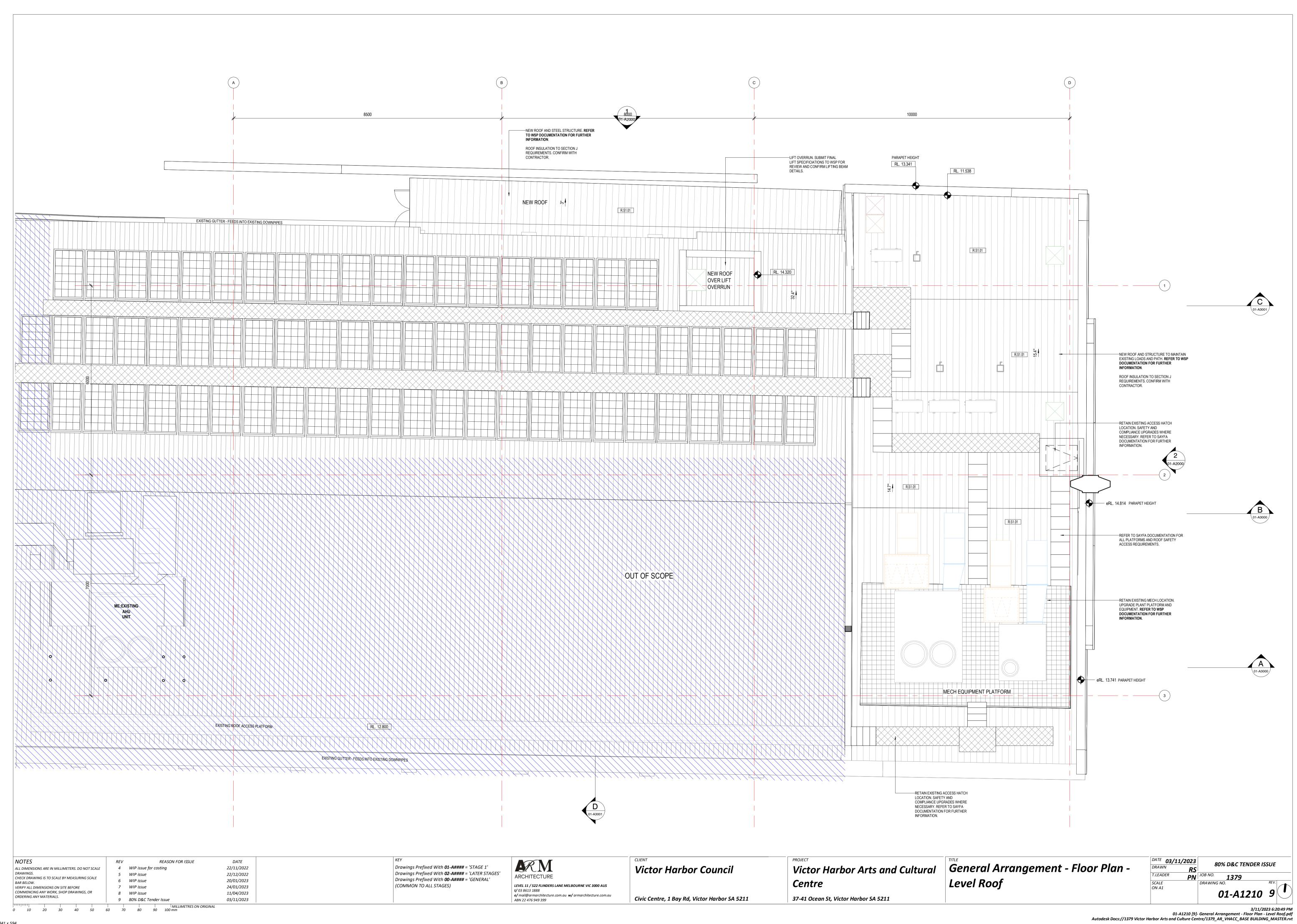
FROM DRAWING

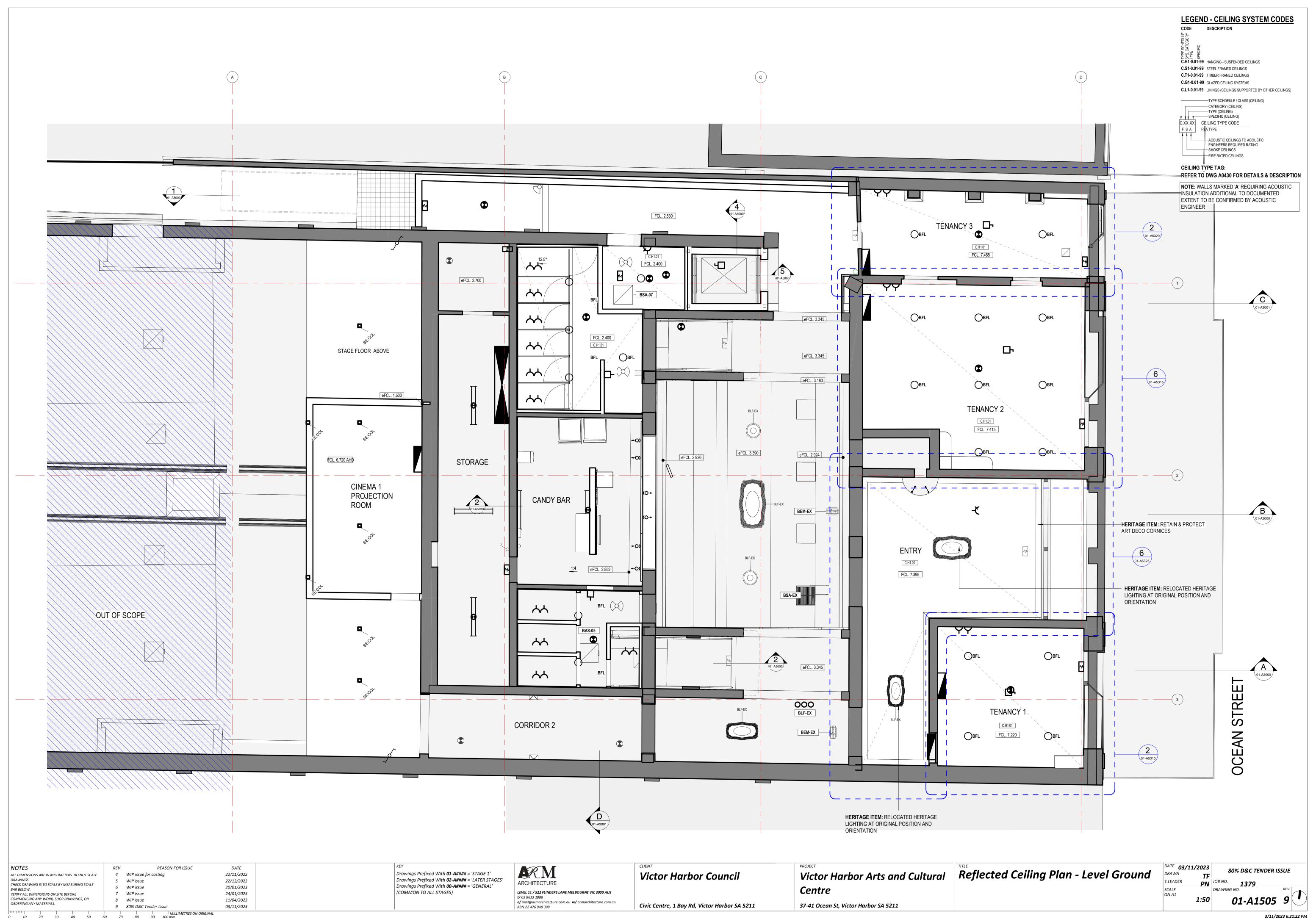
TO VERIFY ALL DIMENSIONS & CONFIRM

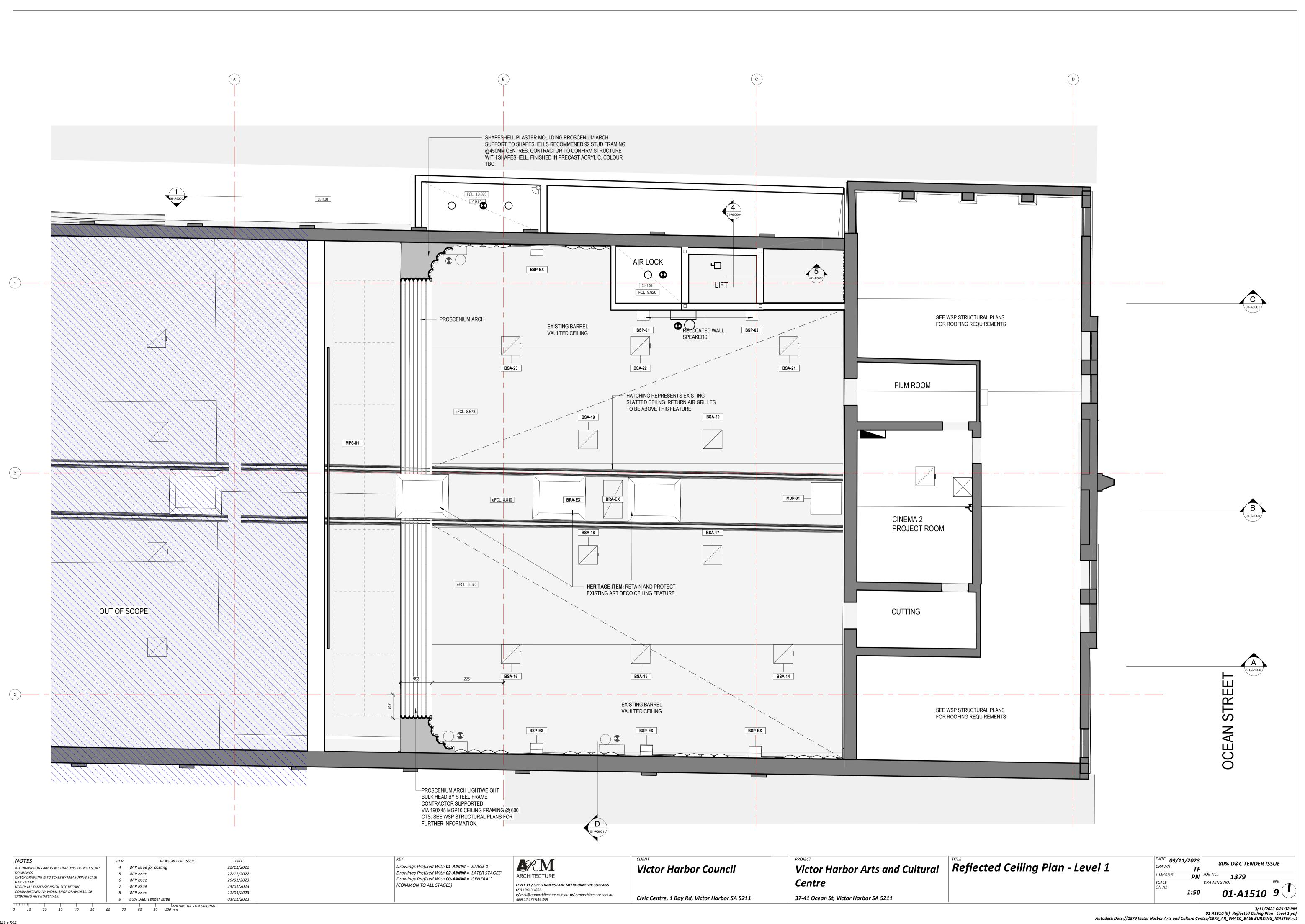
ON SITE CONDITIONS RELATING TO ALL

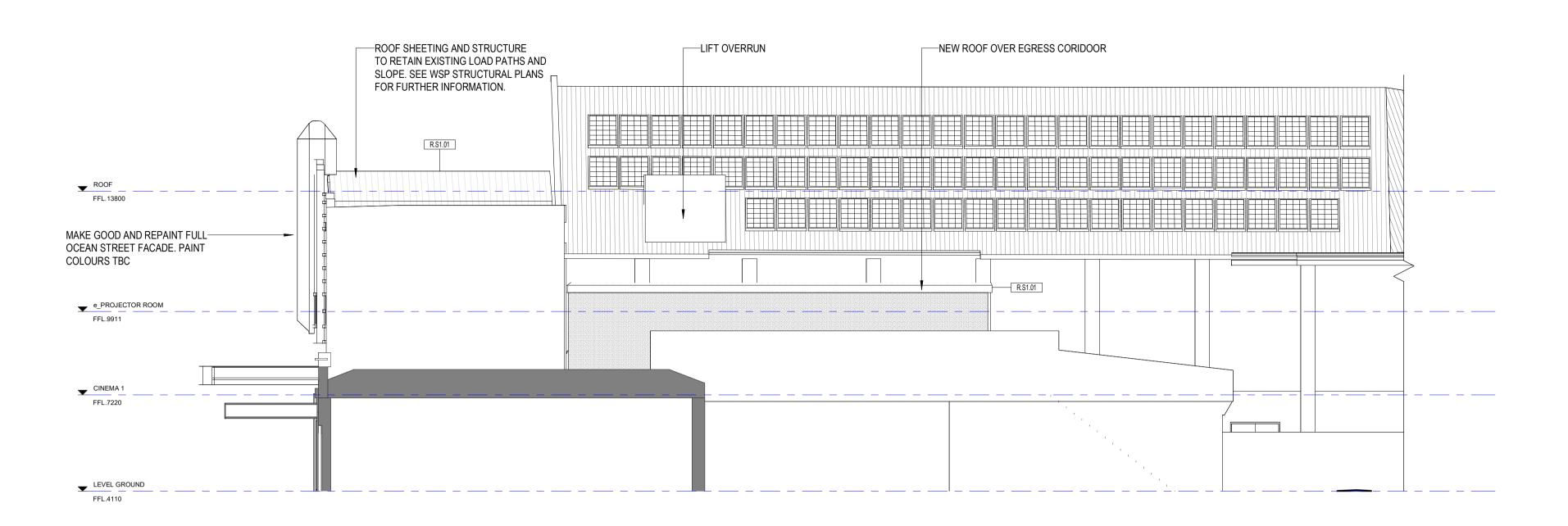
















**ELEVATION - NORTH** 

1:100

\01-A1200/

REASON FOR ISSUE Drawings Prefixed With **01-A####** = 'STAGE 1' 9 80% D&C Tender Issue 03/11/2023 ALL DIMENSIONS ARE IN MILLIMETERS. DO NOT SCALE Drawings Prefixed With **02-A####** = 'LATER STAGES' DRAWINGS.
CHECK DRAWING IS TO SCALE BY MEASURING SCALE Drawings Prefixed With **00-A####** = 'GENERAL' BAR BELOW. (COMMON TO ALL STAGES) VERIFY ALL DIMENSIONS ON SITE BEFORE COMMENCING ANY WORK, SHOP DRAWINGS, OR

ARM ARCHITECTURE LEVEL 11 / 522 FLINDERS LANE MELBOURNE VIC 3000 AUS t/ 03 8613 1888 e/ mail@armarchitecture.com.au w/ armarchitecture.com.au ABN 22 476 949 399

**Victor Harbor Council** 

Civic Centre, 1 Bay Rd, Victor Harbor SA 5211

Victor Harbor Arts and Cultural Centre 37-41 Ocean St, Victor Harbor SA 5211

Building Elevation - North & East

SCALE ON A1

80% D&C TENDER ISSUE Author T.LEADER Checker JOB NO.

3/11/2023 6:21:40 PM

ORDERING ANY MATERIALS. 0 10 20 30 40 50 60 70 80 90 100 mm

01-A2000 [9]- Building Elevation - North & East.pdf Autodesk Docs://1379 Victor Harbor Arts and Culture Centre/1379\_AR\_VHACC\_BASE BUILDING\_MASTER.rvt

**LEGEND - EXTERNAL MATERIALS & FINISHES** 

CODE DESCRIPTION

FXX

MXX

PPR

PSR

RXX

SXX

WXX

REFER TO A0302 EXTERNAL MATERIALS & FINISHES SCHEDULE FOR SPECIFIC TYPES & DETAILED/PROPRIETARY DESCRIPTION

BUILDING SERVICES (MEP FIXTURES)

CEILINGS/CEILING COMPONENTS

FLOORS/FLOOR COMPONENTS

GLAZING/GLASS COMPONENTS

PAINT & APPLIED FINISHES FIRE RATED INTUMESCENT PAINT

POWDERCOAT

CODE DESCRIPTION

R.C1-0.01-99 CONCRETE ROOFS R.S1-0.01-99 STEEL FRAMED ROOFS R.T1-0.01-99 TIMBER FRAMED ROOFS R.G1-0.01-99 GLAZED ROOF SYSTEMS

CATEGORY (ROOF)

FIRE RATED ROOFS

SPECIFIC (ROOF) R.XX.XX ROOF TYPE CODE

F S A FSATYPE

**ROOF TYPE TAG:** 

**GENERAL NOTES** 

DIMENSIONS PRIOR TO

FROM DRAWING

COMMENCEMENT - DO NOT SCALE

3. SHOP DRAWINGS ARE TO BE SUPPLIED

TO THE RELEVANT PARTIES & CONSULTANTS FOR REVIEW & APPROVAL PRIOR TO THE COMMENCEMENT OF ANY WORKS

4. THIS DRAWING IS TO BE READ IN

CONJUNCTION WITH ALL ASSOCIATED SPECIFICATIONS, SCHEDULES & CONTRACT DOCUMENTS

5. MAKE GOOD ALL AFFECTED SURFACES & FINISHES INCLUDING ITEMS MARKED FOR REMOVAL &/OR RELOCATION

PROTECTIVE COATING

SLIP RESISTANT COATING STAIN SYSTEM

ROOF/ROOFING COMPONENTS

STRUCTURAL COMPONENTS

WALLS/WALL COMPONENTS

**LEGEND - ROOF SYSTEM CODES** 

R.A1-0.01-99 AWNINGS, CANOPIES & VERANDAHS

TYPE SCHDEULE / CLASS (ROOF)

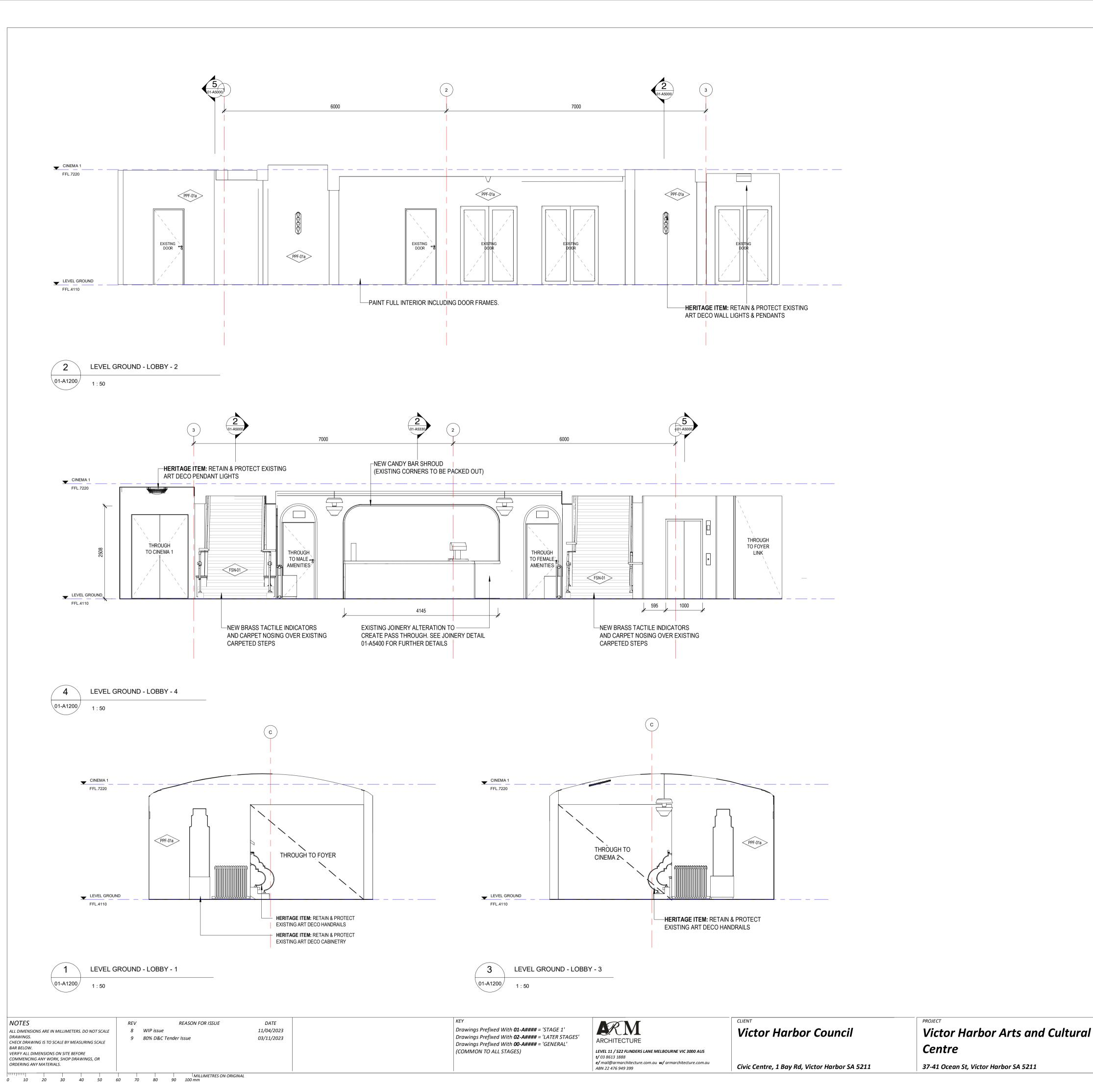
———ACOUSTIC ROOF TO ACOUSTIC

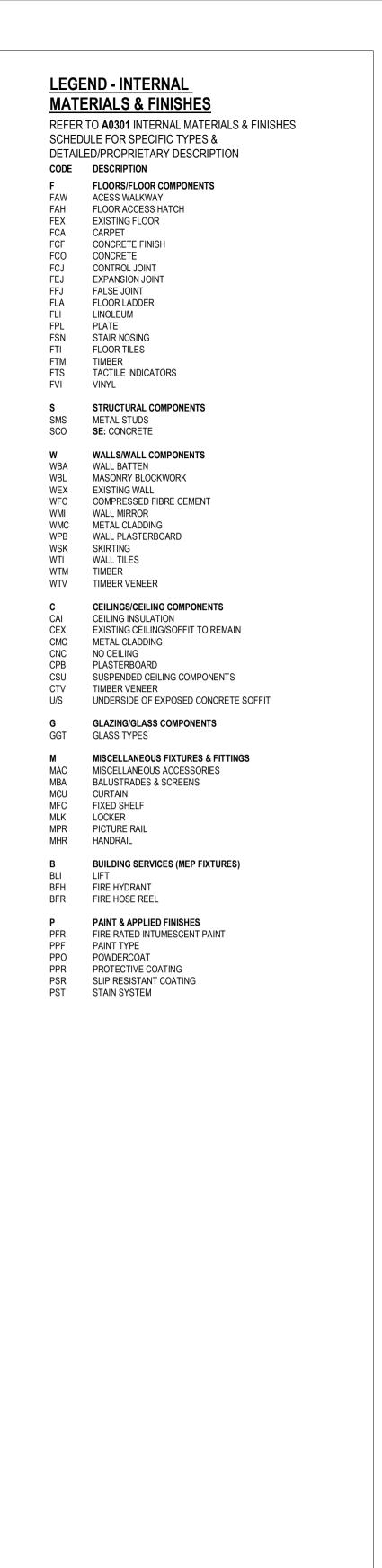
1. CONTRACTOR & SUB-CONTRACTORS TO CO-ORDINATE BETWEEN ARCHITECTURAL, STRUCTURAL & SERVICES DOCUMENTATION, WITH ARCHITECTURAL DOCUMENTATION TO TAKE PRECEDENT FOR SETOUT 2. CONTRACTOR & SUB-CONTRACTORS TO VERIFY ALL DIMENSIONS & CONFIRM ON SITE CONDITIONS RELATING TO ALL

ENGINEERS REQUIRED RATING

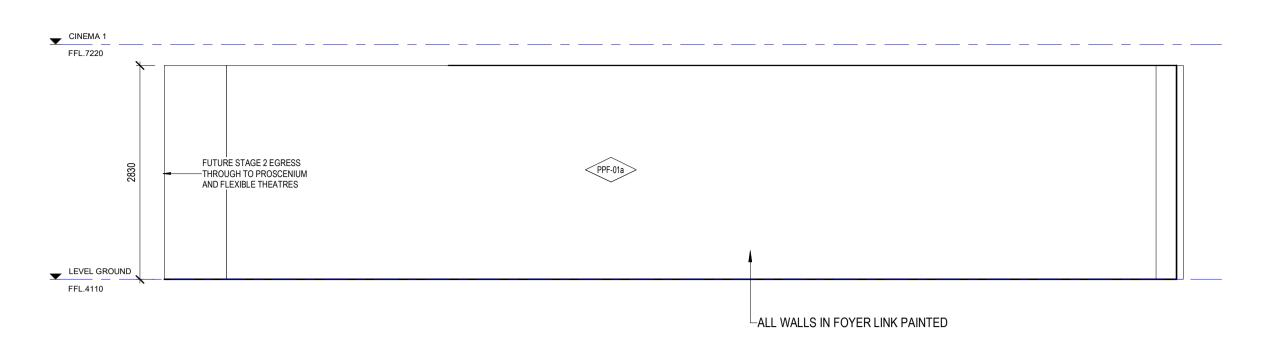
REFER TO DWG A0440 FOR DETAILS & DESCRIPTION

MISCELLANEOUS FIXTURES & FITTINGS

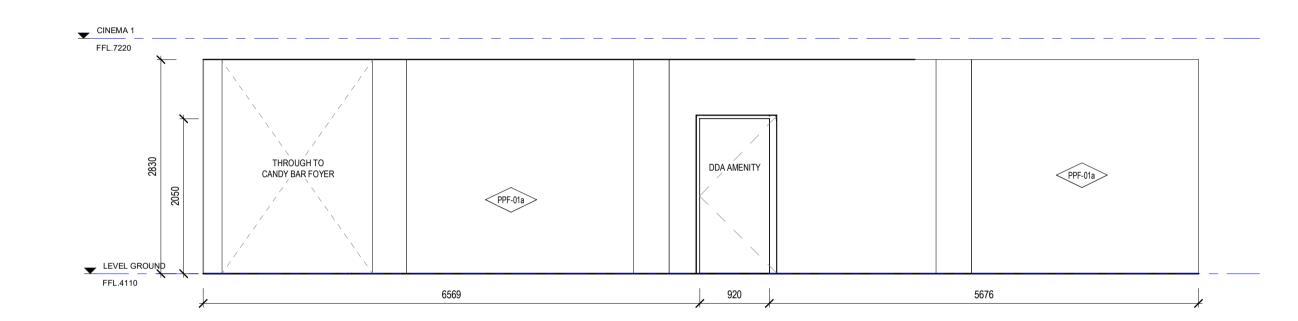




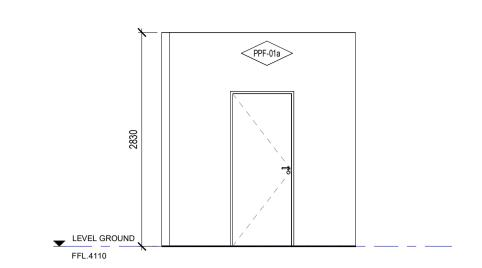
Interior Elevations - Level Ground - Foyer



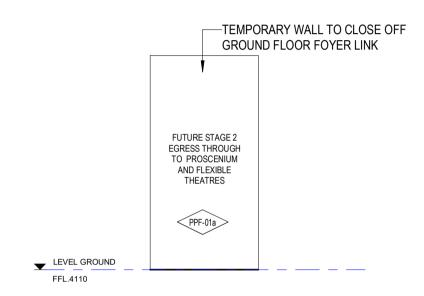




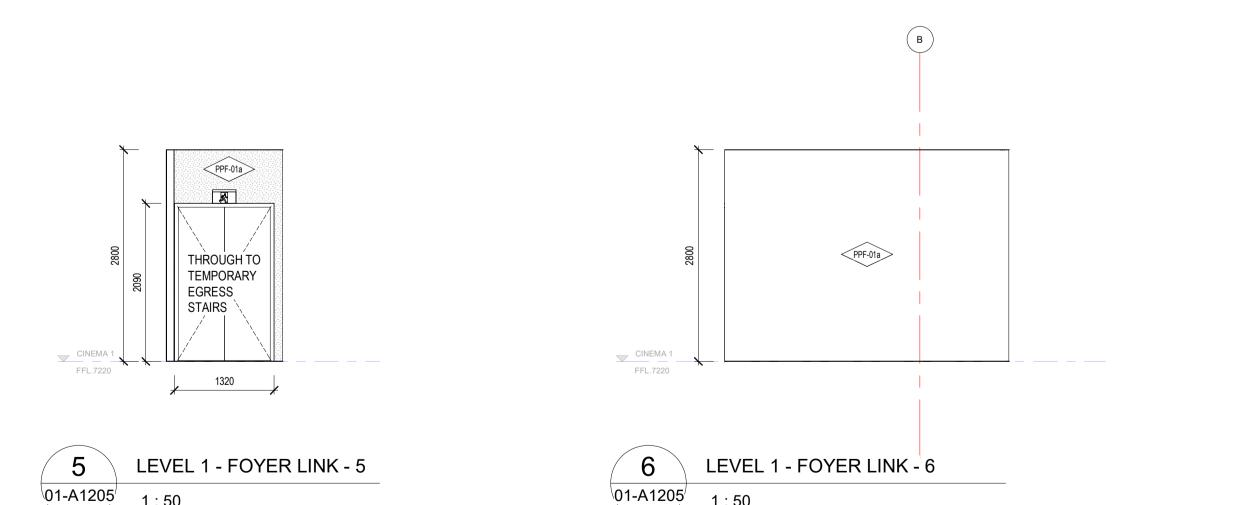
LEVEL GROUND - FOYER LINK - 3 \01-A1200

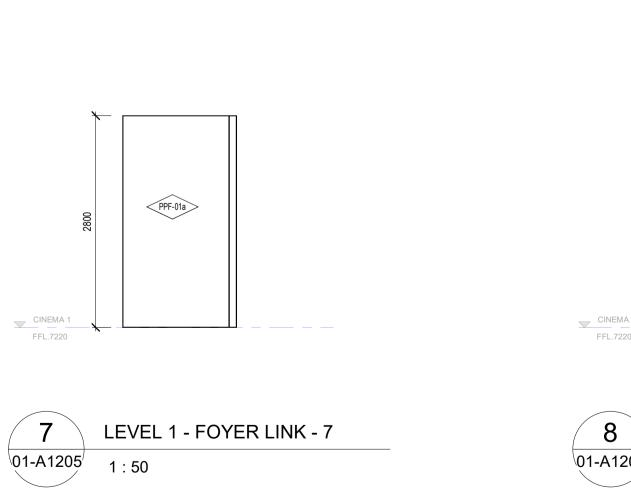


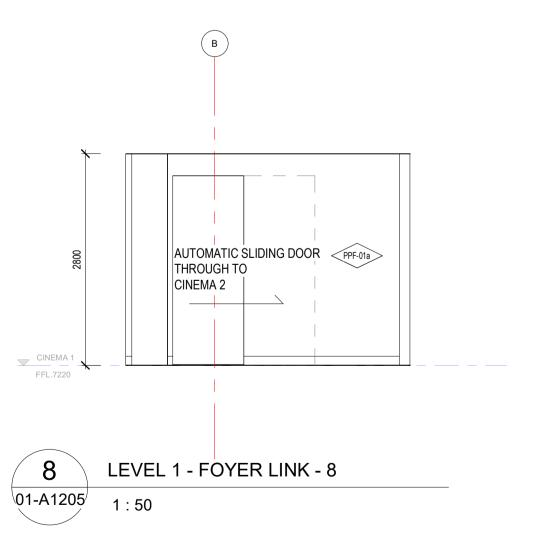
LEVEL GROUND - FOYER LINK - 2 √01-A1200<sup>/</sup> 1:50



LEVEL GROUND - FOYER LINK - 4 √01-A1200<sup>/</sup>







DATE 03/11/2023
DRAWN Author
T.LEADER Checker
SCALE DRAWING REASON FOR ISSUE 80% D&C TENDER ISSUE Interior Elevations - Level Ground -Drawings Prefixed With **01-A####** = 'STAGE 1'
Drawings Prefixed With **02-A####** = 'LATER STAGES' **Victor Harbor Council** Victor Harbor Arts and Cultural 8 WIP issue 11/04/2023 ALL DIMENSIONS ARE IN MILLIMETERS. DO NOT SCALE DRAWINGS.
CHECK DRAWING IS TO SCALE BY MEASURING SCALE 9 80% D&C Tender Issue 03/11/2023 ARCHITECTURE Drawings Prefixed With **00-A####** = 'GENERAL' Foyer Link SCALE ON A1 Centre BAR BELOW. (COMMON TO ALL STAGES) LEVEL 11 / 522 FLINDERS LANE MELBOURNE VIC 3000 AUS VERIFY ALL DIMENSIONS ON SITE BEFORE t/ 03 8613 1888 COMMENCING ANY WORK, SHOP DRAWINGS, OR e/ mail@armarchitecture.com.au w/ armarchitecture.com.au Civic Centre, 1 Bay Rd, Victor Harbor SA 5211 37-41 Ocean St, Victor Harbor SA 5211 ABN 22 476 949 399

LEGEND - INTERNAL **MATERIALS & FINISHES** 

CODE DESCRIPTION

FAW ACESS WALKWAY FAH FLOOR ACCESS HATCH

FEX EXISTING FLOOR
FCA CARPET
FCF CONCRETE FINISH

FCO CONCRETE FCJ CONTROL JOINT
FEJ EXPANSION JOINT

FFJ FALSE JOINT FLA FLOOR LADDER

STAIR NOSING FLOOR TILES

METAL STUDS

WALL BATTEN MASONRY BLOCKWORK

**EXISTING WALL** WFC COMPRESSED FIBRE CEMENT

WMI WALL MIRROR

WTM TIMBER WTV TIMBER VENEER

WMC METAL CLADDING

CMC METAL CLADDING CNC NO CEILING CPB PLASTERBOARD

CTV TIMBER VENEER

GGT GLASS TYPES

MFC

BFH

MBA BALUSTRADES & SCREENS
MCU CURTAIN

FIRE HYDRANT

**POWDERCOAT** PPR PROTECTIVE COATING
PSR SLIP RESISTANT COATING
PST STAIN SYSTEM

PAINT & APPLIED FINISHES

PFR FIRE RATED INTUMESCENT PAINT
PPF PAINT TYPE

BFR FIRE HOSE REEL

FIXED SHELF

MLK LOCKER MPR PICTURE RAIL
MHR HANDRAIL

WPB WALL PLASTERBOARD
WSK SKIRTING
WTI WALL TILES

SE: CONCRETE

STRUCTURAL COMPONENTS

WALLS/WALL COMPONENTS

CEILINGS/CEILING COMPONENTS

U/S UNDERSIDE OF EXPOSED CONCRETE SOFFIT

MISCELLANEOUS FIXTURES & FITTINGS MISCELLANEOUS ACCESSORIES

BUILDING SERVICES (MEP FIXTURES)

GLAZING/GLASS COMPONENTS

CEILING INSULATION CEX EXISTING CEILING/SOFFIT TO REMAIN

CSU SUSPENDED CEILING COMPONENTS

TIMBER TACTILE INDICATORS

VINYL

FLI LINOLEUM
FPL PLATE
FSN STAIR NOSING
FTI FLOOR TILES

FTM FTS FVI

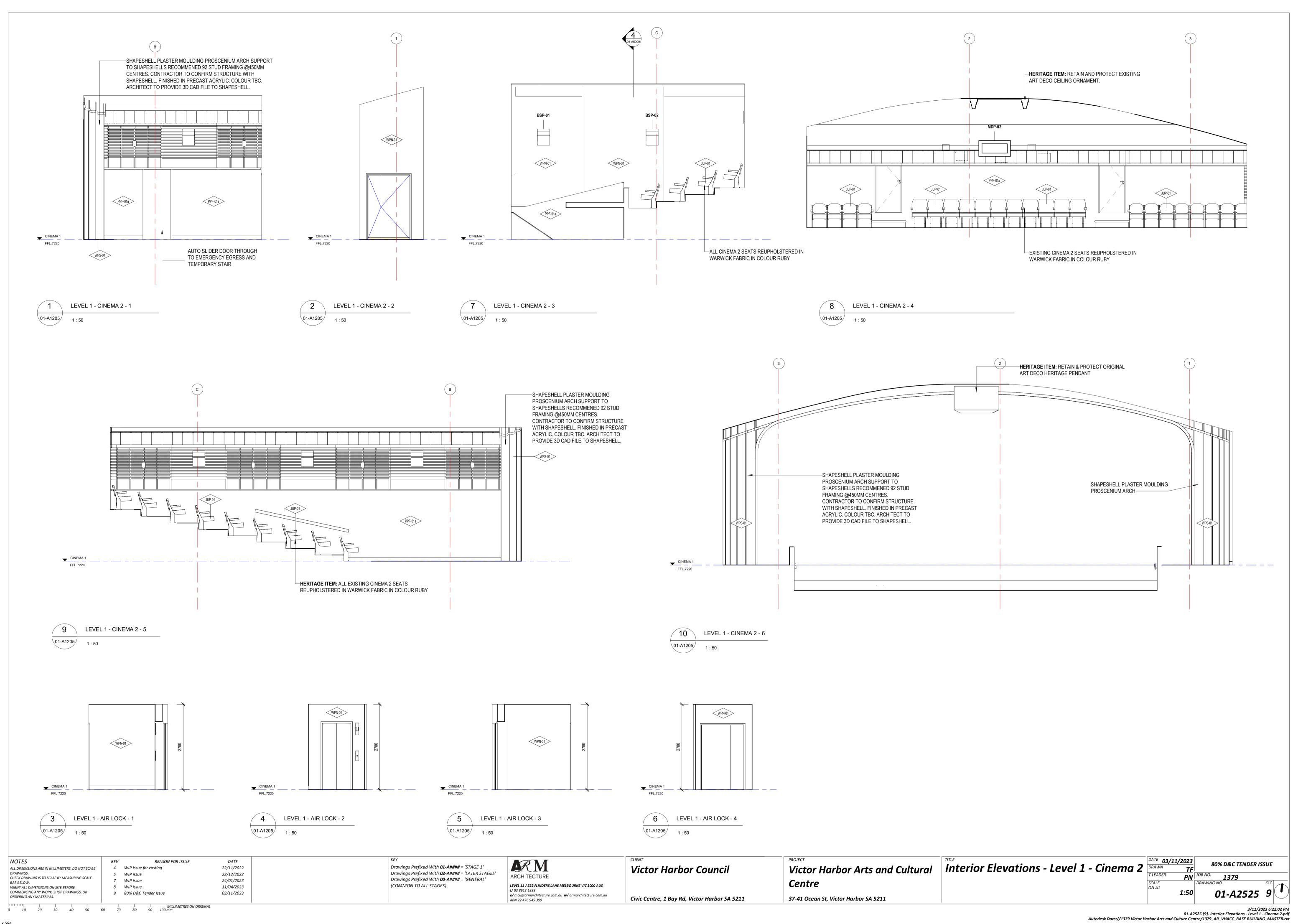
SCO

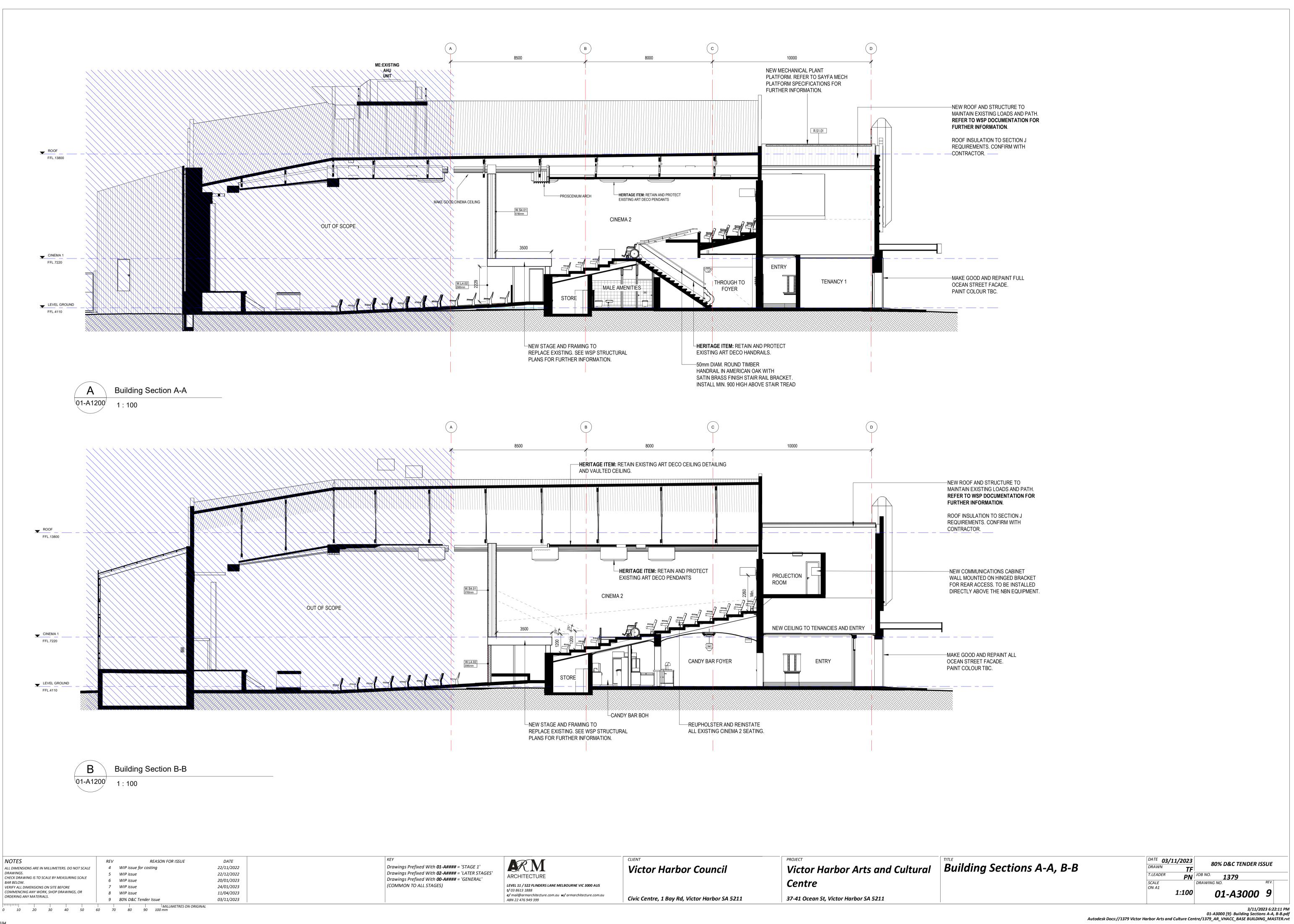
WEX

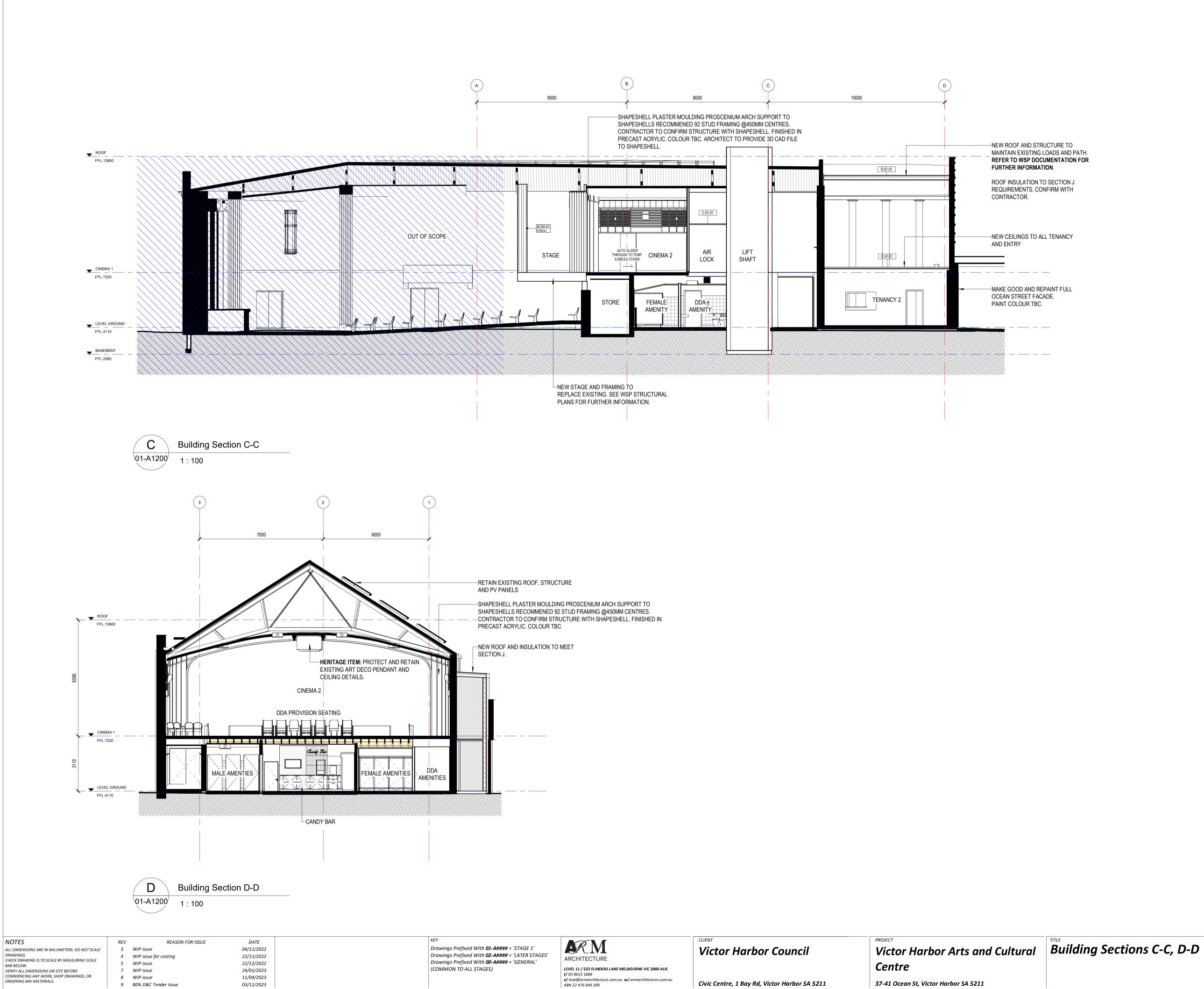
SCHEDULE FOR SPECIFIC TYPES & DETAILED/PROPRIETARY DESCRIPTION

F FLOORS/FLOOR COMPONENTS

REFER TO A0301 INTERNAL MATERIALS & FINISHES



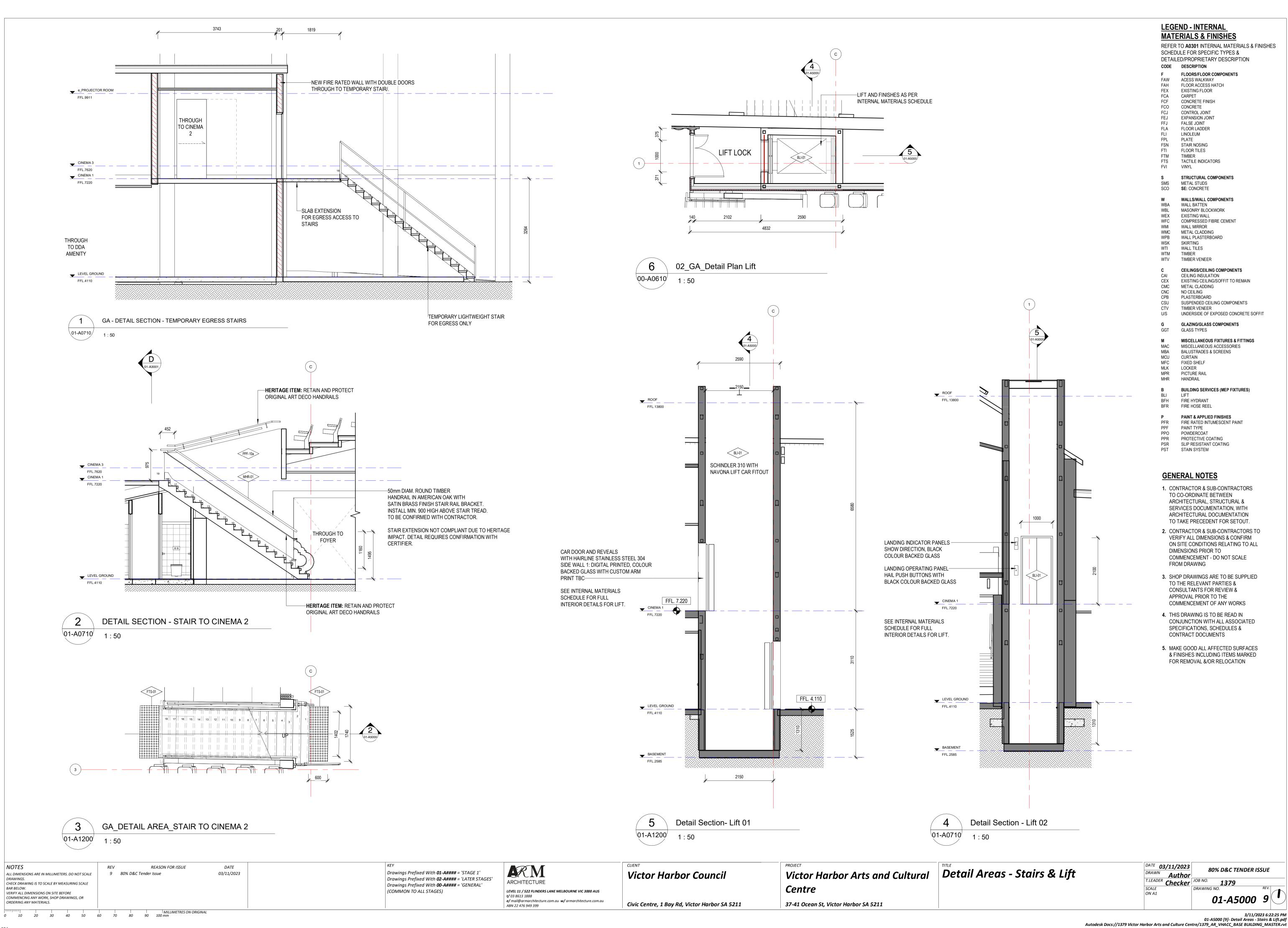


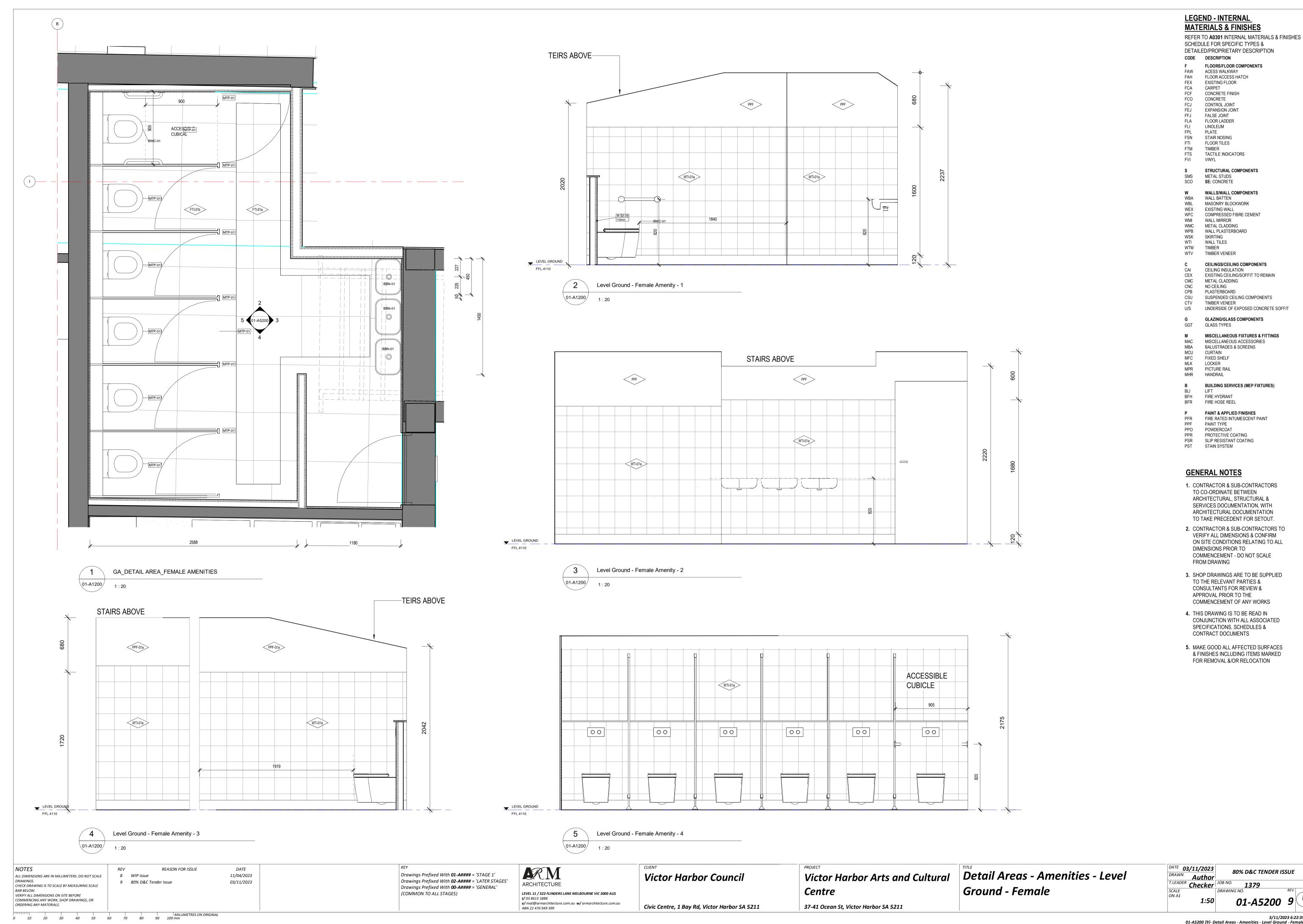


3/11/2023 6:22:19 PM 01-A3001 [9]- Building Sections C-C, D-D.pdf Autodesk Docs://1379 Victor Harbor Arts and Culture Centre/1379\_AR\_VHACC\_BASE BUILDING\_MASTER.rvt

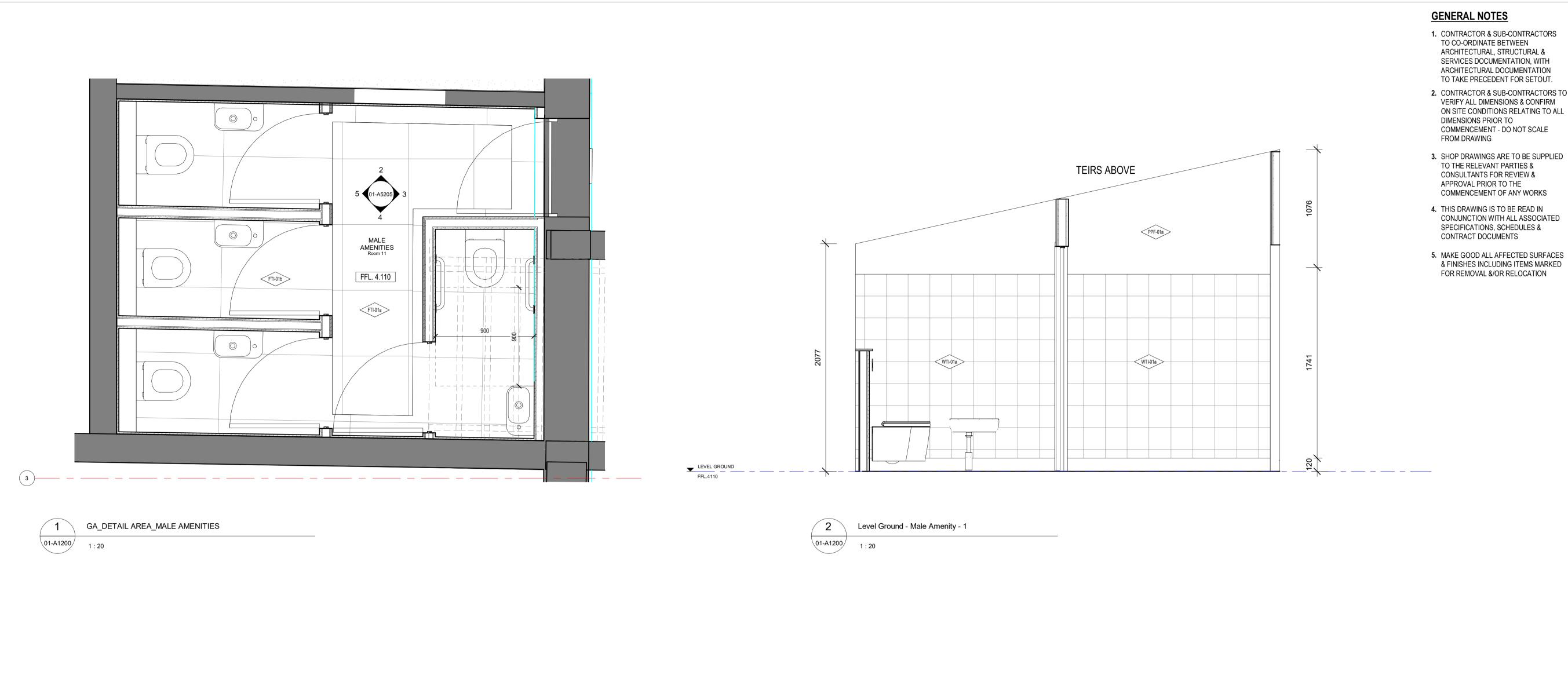
T.LEADER


SCALE ON A1 80% D&C TENDER ISSUE





3/11/2023 6:22:39 PM 01-A5200 [9]- Detail Areas - Amenities - Level Ground - Female.pdf Autodesk Docs://1379 Victor Harbor Arts and Culture Centre/1379\_AR\_VHACC\_BASE BUILDING\_MASTER.rvt





**MATERIALS & FINISHES** REFER TO A0301 INTERNAL MATERIALS & FINISHES SCHEDULE FOR SPECIFIC TYPES &

DETAILED/PROPRIETARY DESCRIPTION CODE DESCRIPTION

FLOORS/FLOOR COMPONENTS ACESS WALKWAY FLOOR ACCESS HATCH

**LEGEND - INTERNAL** 

3. SHOP DRAWINGS ARE TO BE SUPPLIED

FEX FCA FCF FCO FCJ FEJ EXISTING FLOOR CARPET CONCRETE FINISH CONCRETE CONTROL JOINT **EXPANSION JOINT** FALSE JOINT FLA FLI FPL FSN FTI FLOOR LADDER LINOLEUM PLATE STAIR NOSING FLOOR TILES FTM FTS TIMBER TACTILE INDICATORS

> STRUCTURAL COMPONENTS SMS SCO METAL STUDS SE: CONCRETE WALLS/WALL COMPONENTS

WBA WBL WALL BATTEN MASONRY BLOCKWORK WEX EXISTING WALL WFC WMI COMPRESSED FIBRE CEMENT WALL MIRROR WMC METAL CLADDING WPB WALL PLASTERBOARD
WSK SKIRTING WTI WALL TILES

WTM TIMBER

WTV TIMBER VENEER CEILINGS/CEILING COMPONENTS CEILING INSULATION CEX EXISTING CEILING/SOFFIT TO REMAIN CMC METAL CLADDI
CNC NO CEILING METAL CLADDING

CPB CSU PLASTERBOARD SUSPENDED CEILING COMPONENTS CTV TIMBER VENEER UNDERSIDE OF EXPOSED CONCRETE SOFFIT

GLAZING/GLASS COMPONENTS

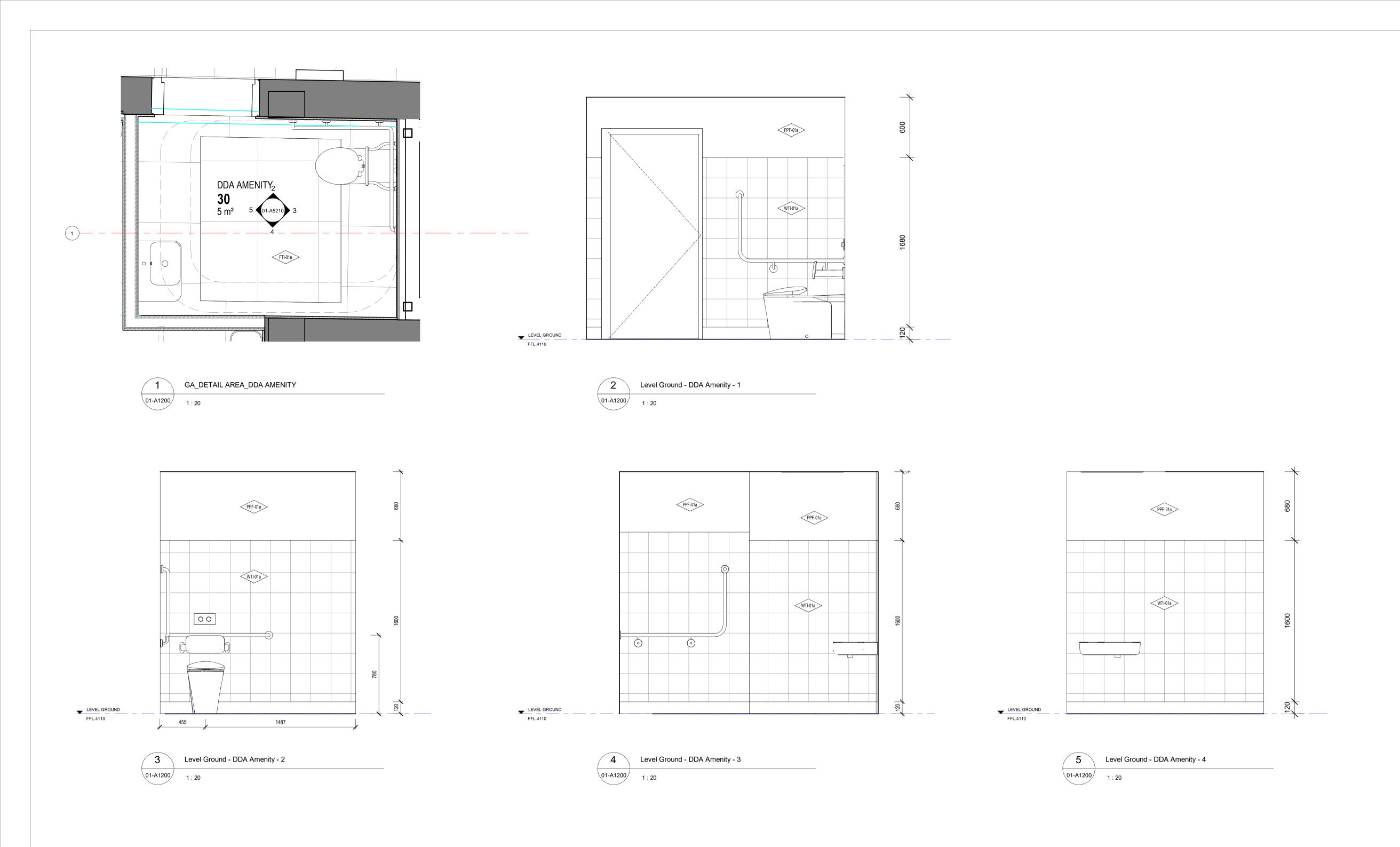
**GLASS TYPES** MISCELLANEOUS FIXTURES & FITTINGS MAC MISCELLANEOUS ACCESSORIES

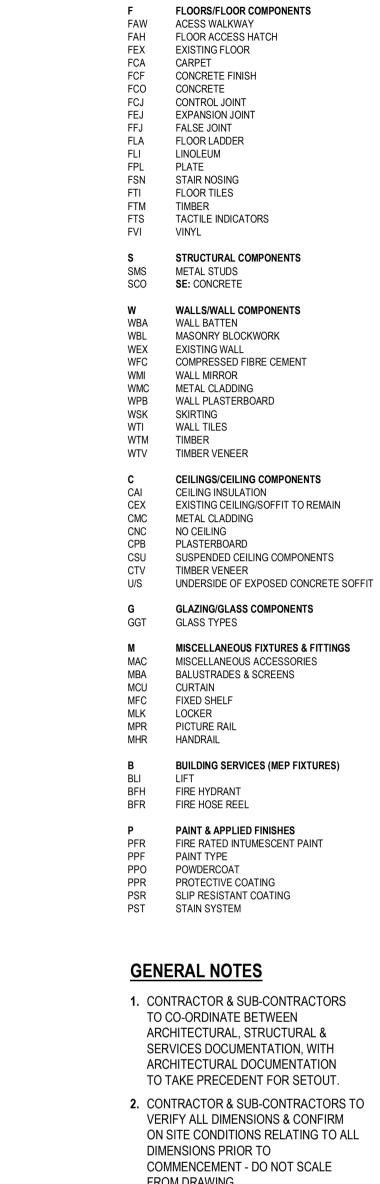
MBA MCU MFC BALUSTRADES & SCREENS CURTAIN FIXED SHELF MLK MPR MHR LOCKER PICTURE RAIL

HANDRAIL BUILDING SERVICES (MEP FIXTURES) LIFT FIRE HYDRANT BFH

BFR FIRE HOSE REEL PAINT & APPLIED FINISHES FIRE RATED INTUMESCENT PAINT POWDERCOAT

PFR PPF PPO PPR PSR PST PROTECTIVE COATING SLIP RESISTANT COATING





**LEGEND - INTERNAL MATERIALS & FINISHES** 

CODE DESCRIPTION

SCHEDULE FOR SPECIFIC TYPES & DETAILED/PROPRIETARY DESCRIPTION

REFER TO A0301 INTERNAL MATERIALS & FINISHES

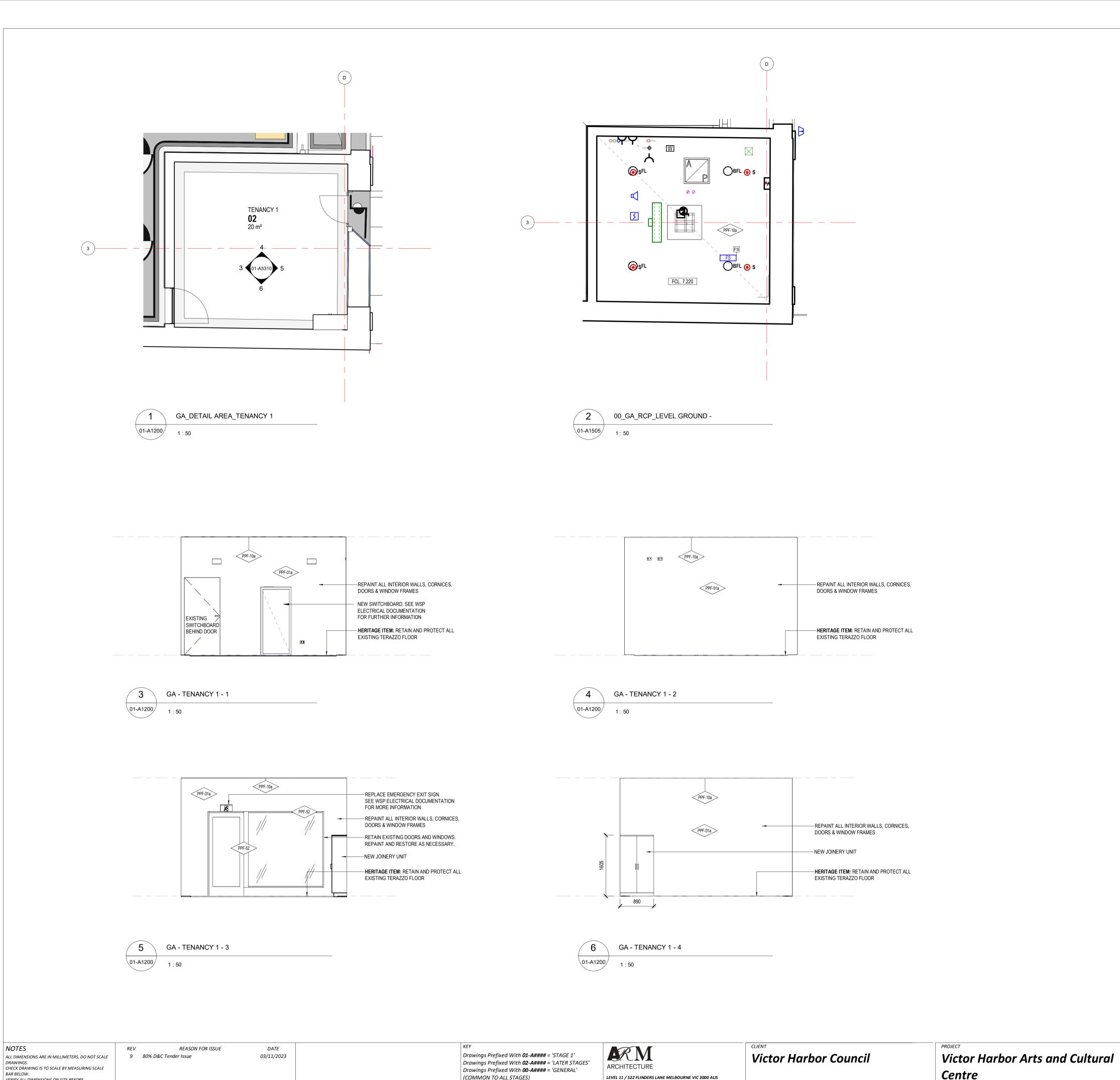
ON SITE CONDITIONS RELATING TO ALL DIMENSIONS PRIOR TO COMMENCEMENT - DO NOT SCALE FROM DRAWING 3. SHOP DRAWINGS ARE TO BE SUPPLIED

TO THE RELEVANT PARTIES & CONSULTANTS FOR REVIEW & APPROVAL PRIOR TO THE COMMENCEMENT OF ANY WORKS

4. THIS DRAWING IS TO BE READ IN CONJUNCTION WITH ALL ASSOCIATED SPECIFICATIONS, SCHEDULES & CONTRACT DOCUMENTS

5. MAKE GOOD ALL AFFECTED SURFACES & FINISHES INCLUDING ITEMS MARKED FOR REMOVAL &/OR RELOCATION





(COMMON TO ALL STAGES)

LEVEL 11 / 522 FLINDERS LANE MELBOURNE VIC 3000 AUS

e/ mail@armarchitecture.com.au w/ armarchitecture.com.au

Civic Centre, 1 Bay Rd, Victor Harbor SA 5211

37-41 Ocean St, Victor Harbor SA 5211

t/ 03 8613 1888

ABN 22 476 949 399

**LEGEND - INTERNAL** MATERIALS & FINISHES REFER TO A0301 INTERNAL MATERIALS & FINISHES SCHEDULE FOR SPECIFIC TYPES & DETAILED/PROPRIETARY DESCRIPTION CODE DESCRIPTION FLOORS/FLOOR COMPONENTS **ACESS WALKWAY** FLOOR ACCESS HATCH FEX EXISTING FLOOR FCA CARPET
FCF CONCRETE
FCO CONCRETE CONCRETE FINISH CONCRETE FCJ FEJ CONTROL JOINT **EXPANSION JOINT** FEJ EXPANSION JUII
FFJ FALSE JOINT
FLA FLOOR LADDER
FLI LINOLEUM
FPL PLATE
FSN STAIR NOSING
FTI FLOOR TILES FLOOR LADDER TIMBER FTS TACTILE INDICATORS FVI VINYL STRUCTURAL COMPONENTS SMS METAL STUDS SCO **SE**: CONCRETE WALLS/WALL COMPONENTS WALL BATTEN WBL MASONRY BLOCKWORK EXISTING WALL COMPRESSED FIBRE CEMENT WMI WALL MIRROR WMC METAL CLADDING WPB WALL PLASTERBOARD WSK SKIRTING
WTI WALL TILES WALL TILES WTM TIMBER WTV TIMBER VENEER CEILINGS/CEILING COMPONENTS CEILING INSULATION EXISTING CEILING/SOFFIT TO REMAIN CEX CMC METAL CLADDING CNC NO CEILING CPB PLASTERBOARD SUSPENDED CEILING COMPONENTS TIMBER VENEER UNDERSIDE OF EXPOSED CONCRETE SOFFIT GLAZING/GLASS COMPONENTS **GLASS TYPES** MISCELLANEOUS FIXTURES & FITTINGS MISCELLANEOUS ACCESSORIES MBA BALUSTRADES & SCREENS MCU CURTAIN
MFC FIXED SHELF MLK LOCKER MPR PICTURE RAIL
MHR HANDRAIL **BUILDING SERVICES (MEP FIXTURES)** BLI LIFT FIRE HYDRANT BFH BFR FIRE HOSE REEL PAINT & APPLIED FINISHES FIRE RATED INTUMESCENT PAINT

## **GENERAL NOTES**

PAINT TYPE POWDERCOAT PROTECTIVE COATING PSR SLIP RESISTANT COATING
PST STAIN SYSTEM

- 1. CONTRACTOR & SUB-CONTRACTORS TO CO-ORDINATE BETWEEN ARCHITECTURAL, STRUCTURAL & SERVICES DOCUMENTATION, WITH ARCHITECTURAL DOCUMENTATION TO TAKE PRECEDENT FOR SETOUT.
- 2. CONTRACTOR & SUB-CONTRACTORS TO VERIFY ALL DIMENSIONS & CONFIRM ON SITE CONDITIONS RELATING TO ALL DIMENSIONS PRIOR TO COMMENCEMENT - DO NOT SCALE FROM DRAWING
- 3. SHOP DRAWINGS ARE TO BE SUPPLIED TO THE RELEVANT PARTIES & CONSULTANTS FOR REVIEW & APPROVAL PRIOR TO THE COMMENCEMENT OF ANY WORKS
- 4. THIS DRAWING IS TO BE READ IN CONJUNCTION WITH ALL ASSOCIATED SPECIFICATIONS, SCHEDULES & CONTRACT DOCUMENTS
- 5. MAKE GOOD ALL AFFECTED SURFACES & FINISHES INCLUDING ITEMS MARKED FOR REMOVAL &/OR RELOCATION

1379

80% D&C TENDER ISSUE

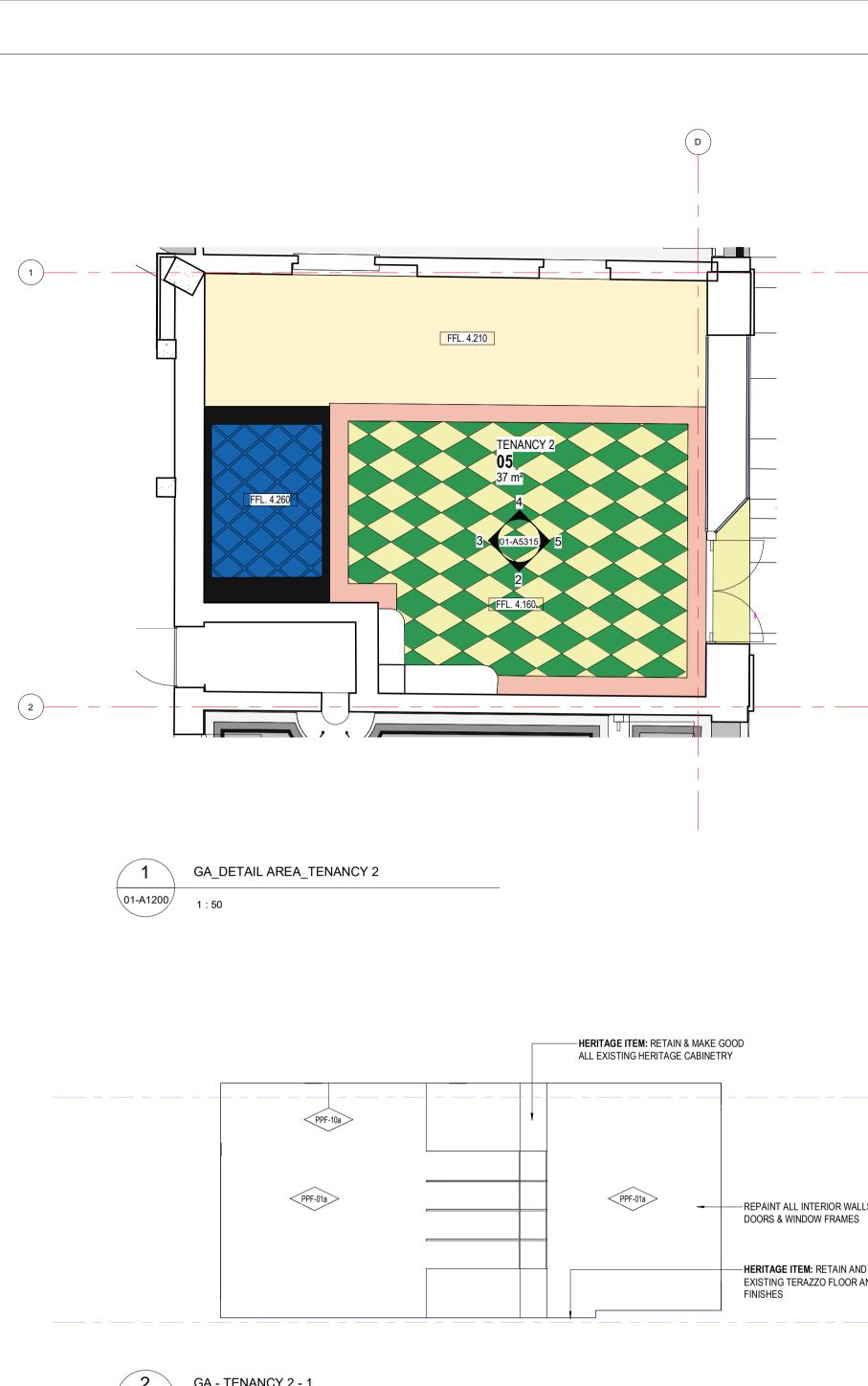
T.LEADER Checker JOB NO. 13

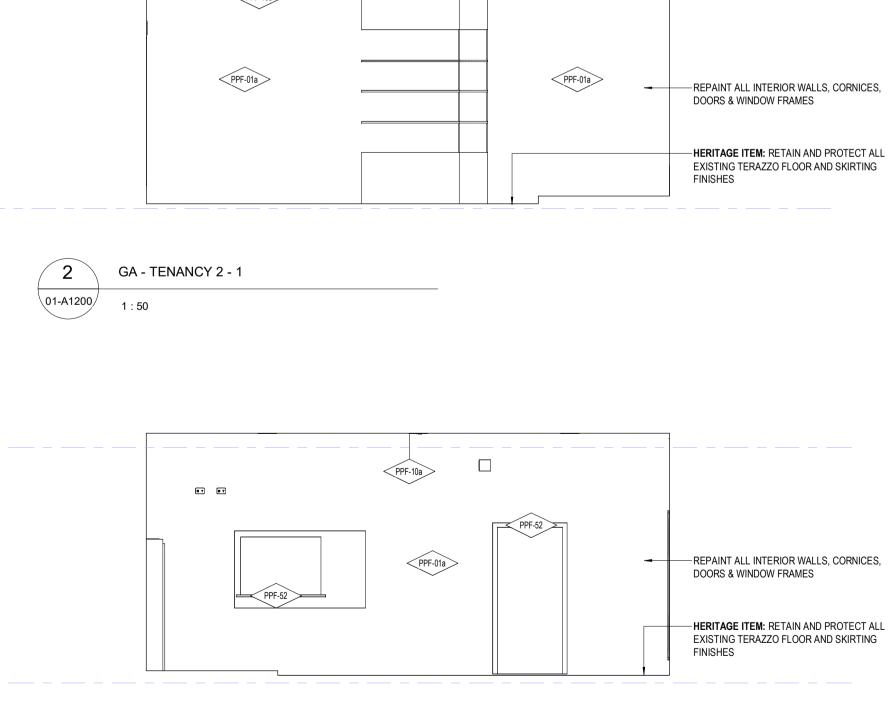
SCALE ON A1

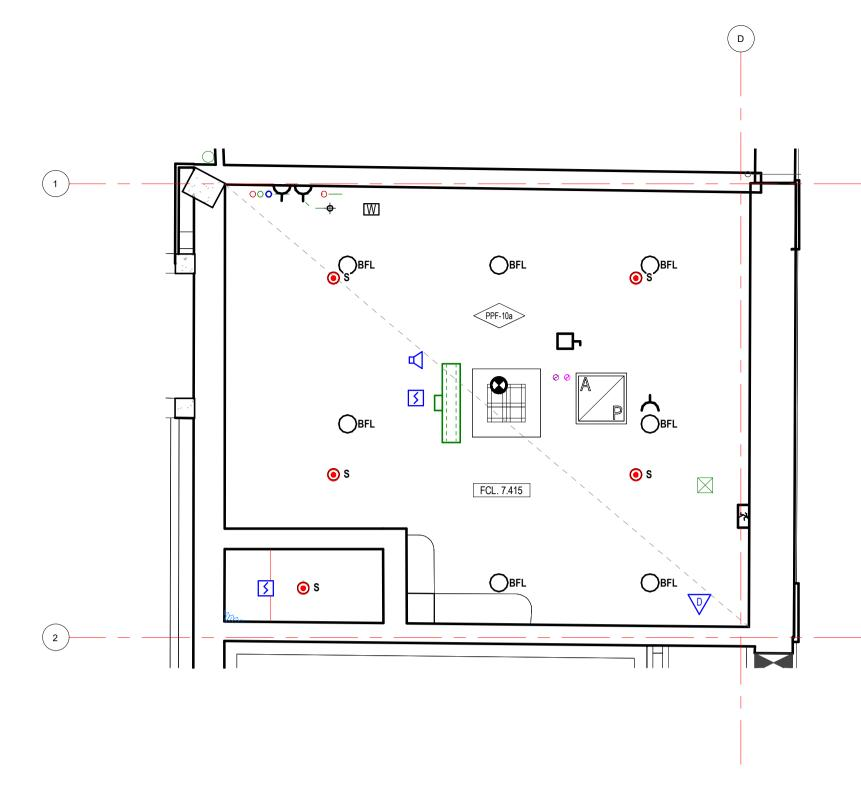
Detail Areas - Level Ground - Tenancy

VERIFY ALL DIMENSIONS ON SITE BEFORE

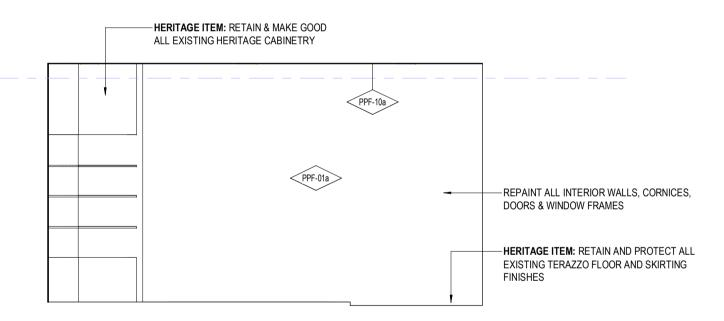
COMMENCING ANY WORK, SHOP DRAWINGS, OR



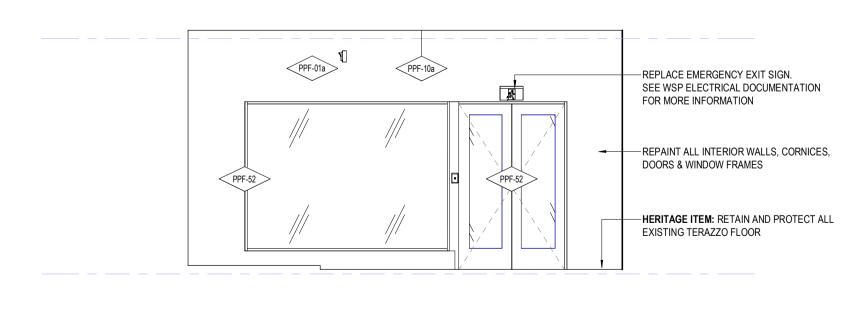


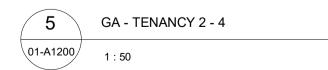


00\_GA\_RCP\_LEVEL GROUND - TENANCY \01-A1505/









Drawings Prefixed With **01-A####** = 'STAGE 1' Drawings Prefixed With **02-A####** = 'LATER STAGES' ARCHITECTURE Drawings Prefixed With **00-A####** = 'GENERAL' t/ 03 8613 1888 ABN 22 476 949 399

(COMMON TO ALL STAGES)

LEVEL 11 / 522 FLINDERS LANE MELBOURNE VIC 3000 AUS e/ mail@armarchitecture.com.au w/ armarchitecture.com.au

**Victor Harbor Council** Civic Centre, 1 Bay Rd, Victor Harbor SA 5211

Victor Harbor Arts and Cultural Centre 37-41 Ocean St, Victor Harbor SA 5211

Detail Areas - Level Ground - Tenancy

SCALE ON A1

80% D&C TENDER ISSUE **Author** T.LEADER Checker JOB NO.

SCALE DRAWING NO. 1379

**LEGEND - INTERNAL** 

CODE DESCRIPTION

FCA CARPET
FCF CONCRETE
FCO CONCRETE

FCO CONCRETE
FCJ CONTROL JOINT
FEJ EXPANSION JOII
FFJ FALSE JOINT
FLA FLOOR LADDER
FLI LINOLEUM
FPL PLATE
FSN STAIR NOSING
FTI TIMPER

FEX

FTS

FVI

SMS SCO

WBL

WTM

CEX

CPB

MLK

BFH

**MATERIALS & FINISHES** 

SCHEDULE FOR SPECIFIC TYPES & DETAILED/PROPRIETARY DESCRIPTION

> ACESS WALKWAY FLOOR ACCESS HATCH

EXISTING FLOOR

CONCRETE FINISH CONCRETE

CONTROL JOINT **EXPANSION JOINT** 

FLOOR LADDER

TACTILE INDICATORS

METAL STUDS SE: CONCRETE

WALL BATTEN

WMI WALL MIRROR WMC METAL CLADDING WPB WALL PLASTERBOARD

WALL TILES

TIMBER WTV TIMBER VENEER

CMC METAL CLADDING CNC NO CEILING

PLASTERBOARD

**GLASS TYPES** 

FIXED SHELF

LOCKER MPR PICTURE RAIL
MHR HANDRAIL

> LIFT FIRE HYDRANT

BFR FIRE HOSE REEL

PAINT TYPE POWDERCOAT PROTECTIVE COATING PSR SLIP RESISTANT COATING PST STAIN SYSTEM

**GENERAL NOTES** 

1. CONTRACTOR & SUB-CONTRACTORS

ARCHITECTURAL, STRUCTURAL &

SERVICES DOCUMENTATION, WITH ARCHITECTURAL DOCUMENTATION

TO TAKE PRECEDENT FOR SETOUT.

COMMENCEMENT - DO NOT SCALE

3. SHOP DRAWINGS ARE TO BE SUPPLIED TO THE RELEVANT PARTIES &

CONSULTANTS FOR REVIEW & APPROVAL PRIOR TO THE COMMENCEMENT OF ANY WORKS

4. THIS DRAWING IS TO BE READ IN

CONJUNCTION WITH ALL ASSOCIATED SPECIFICATIONS, SCHEDULES & CONTRACT DOCUMENTS

5. MAKE GOOD ALL AFFECTED SURFACES

FOR REMOVAL &/OR RELOCATION

& FINISHES INCLUDING ITEMS MARKED

2. CONTRACTOR & SUB-CONTRACTORS TO

VERIFY ALL DIMENSIONS & CONFIRM ON SITE CONDITIONS RELATING TO ALL

TO CO-ORDINATE BETWEEN

DIMENSIONS PRIOR TO

FROM DRAWING

MCU CURTAIN MFC FIXED SHE

TIMBER VENEER

WSK SKIRTING
WTI WALL TILE

STRUCTURAL COMPONENTS

WALLS/WALL COMPONENTS

COMPRESSED FIBRE CEMENT

CEILINGS/CEILING COMPONENTS

EXISTING CEILING/SOFFIT TO REMAIN

SUSPENDED CEILING COMPONENTS

GLAZING/GLASS COMPONENTS

UNDERSIDE OF EXPOSED CONCRETE SOFFIT

MISCELLANEOUS FIXTURES & FITTINGS MISCELLANEOUS ACCESSORIES BALUSTRADES & SCREENS

BUILDING SERVICES (MEP FIXTURES)

PAINT & APPLIED FINISHES FIRE RATED INTUMESCENT PAINT

CEILING INSULATION

MASONRY BLOCKWORK EXISTING WALL

TIMBER

VINYL

FLOORS/FLOOR COMPONENTS

REFER TO A0301 INTERNAL MATERIALS & FINISHES

3/11/2023 6:23:11 PM 01-A5315 [9]- Detail Areas - Level Ground - Tenancy 2.pdf

Autodesk Docs://1379 Victor Harbor Arts and Culture Centre/1379\_AR\_VHACC\_BASE BUILDING\_MASTER.rvt

0 10 20 30 40 50 60 70 80 90 100 mm

ALL DIMENSIONS ARE IN MILLIMETERS. DO NOT SCALE

DRAWINGS.
CHECK DRAWING IS TO SCALE BY MEASURING SCALE

COMMENCING ANY WORK, SHOP DRAWINGS, OR

VERIFY ALL DIMENSIONS ON SITE BEFORE

ORDERING ANY MATERIALS.

BAR BELOW.

GA - TENANCY 2 - 3

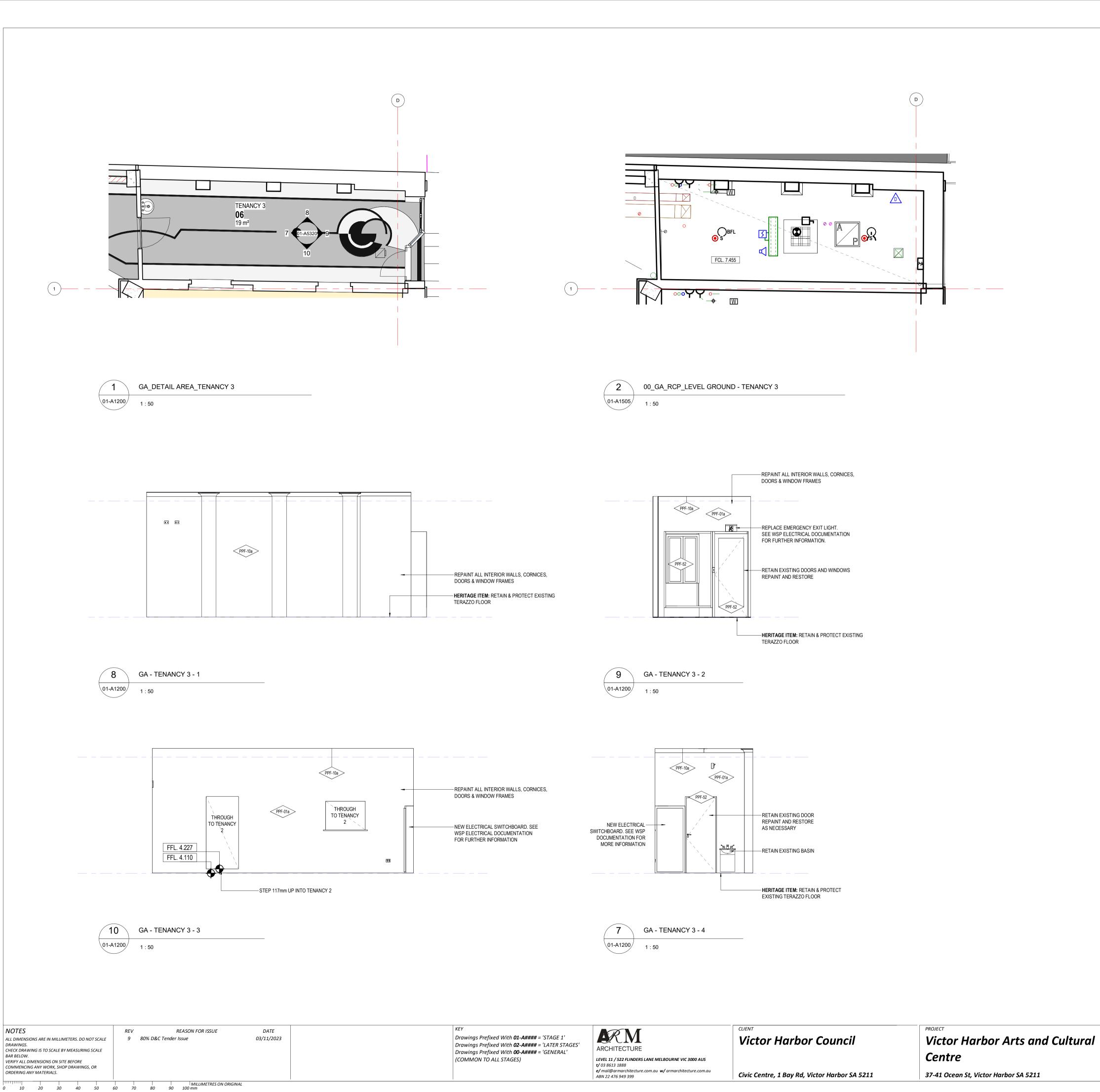
REASON FOR ISSUE

03/11/2023

1:50

9 80% D&C Tender Issue

\01-A1200/



**LEGEND - INTERNAL MATERIALS & FINISHES** REFER TO A0301 INTERNAL MATERIALS & FINISHES SCHEDULE FOR SPECIFIC TYPES & DETAILED/PROPRIETARY DESCRIPTION CODE DESCRIPTION FLOORS/FLOOR COMPONENTS ACESS WALKWAY FLOOR ACCESS HATCH FEX EXISTING FLOOR FCA CARPET
FCF CONCRETE
FCO CONCRETE CONCRETE FINISH CONCRETE FCJ FEJ CONTROL JOINT **EXPANSION JOINT** FFJ FALSE JOINT
FLA FLOOR LADDER FLOOR LADDER FLI FPL FSN FTI LINOLEUM PLATE STAIR NOSING FLOOR TILES TIMBER FTS TACTILE INDICATORS FVI VINYL STRUCTURAL COMPONENTS

METAL STUDS SE: CONCRETE SMS SCO WALLS/WALL COMPONENTS WALL BATTEN WBL MASONRY BLOCKWORK EXISTING WALL COMPRESSED FIBRE CEMENT WMI WALL MIRROR WMC METAL CLADDING WPB WALL PLASTERBOARD WSK SKIRTING
WTI WALL TILE WALL TILES WTM TIMBER

WTV TIMBER VENEER CEILINGS/CEILING COMPONENTS CEILING INSULATION CEX EXISTING CEILING/SOFFIT TO REMAIN CMC METAL CLADDING CNC NO CEILING CPB PLASTERBOARD

SUSPENDED CEILING COMPONENTS TIMBER VENEER UNDERSIDE OF EXPOSED CONCRETE SOFFIT GLAZING/GLASS COMPONENTS

**GLASS TYPES** MISCELLANEOUS FIXTURES & FITTINGS MISCELLANEOUS ACCESSORIES BALUSTRADES & SCREENS MCU CURTAIN
MFC FIXED SHELF

BUILDING SERVICES (MEP FIXTURES)

PAINT & APPLIED FINISHES FIRE RATED INTUMESCENT PAINT

PROTECTIVE COATING

LOCKER MPR PICTURE RAIL
MHR HANDRAIL

> LIFT FIRE HYDRANT

BFR FIRE HOSE REEL

PAINT TYPE POWDERCOAT

PSR SLIP RESISTANT COATING PST STAIN SYSTEM

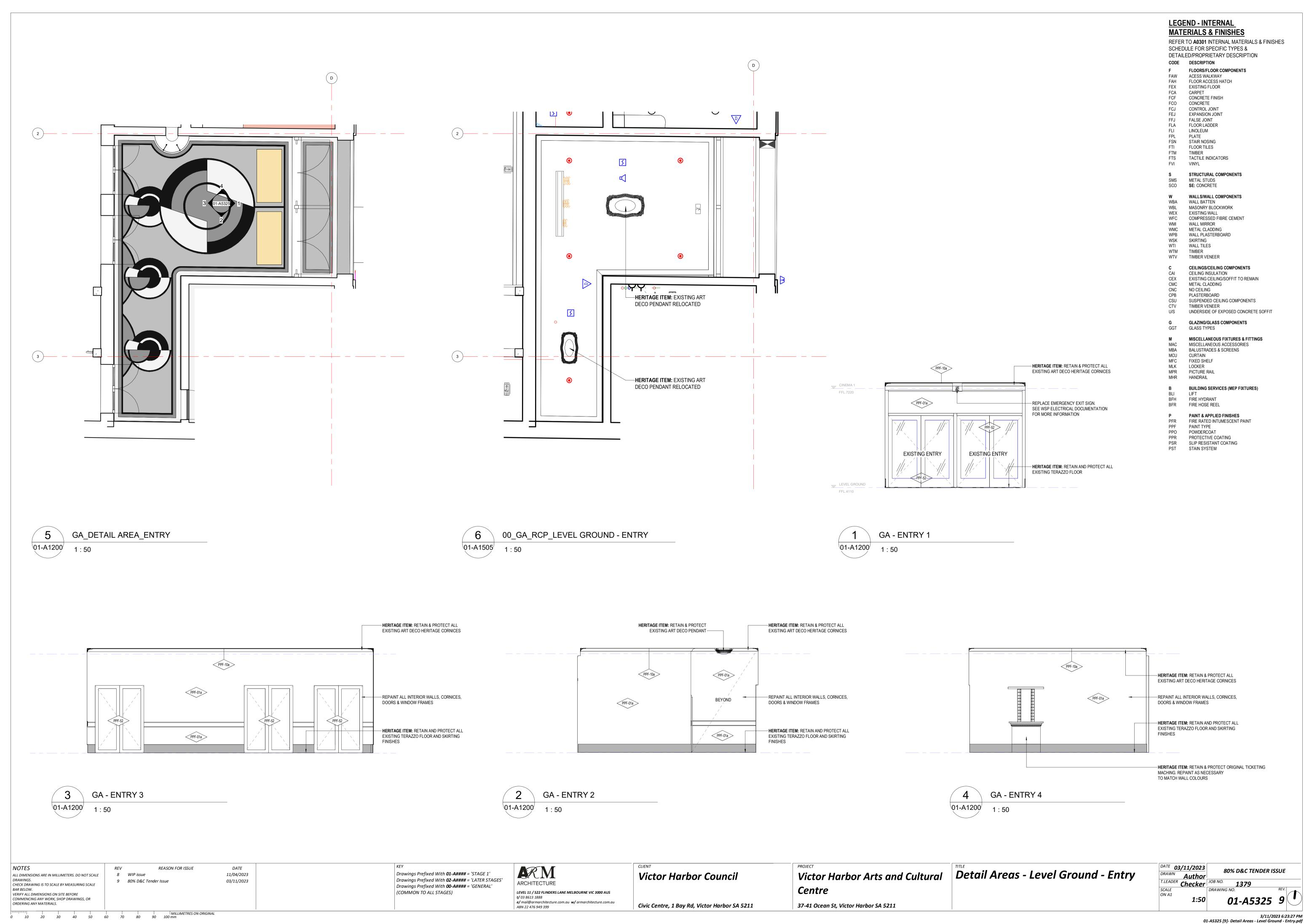
MLK

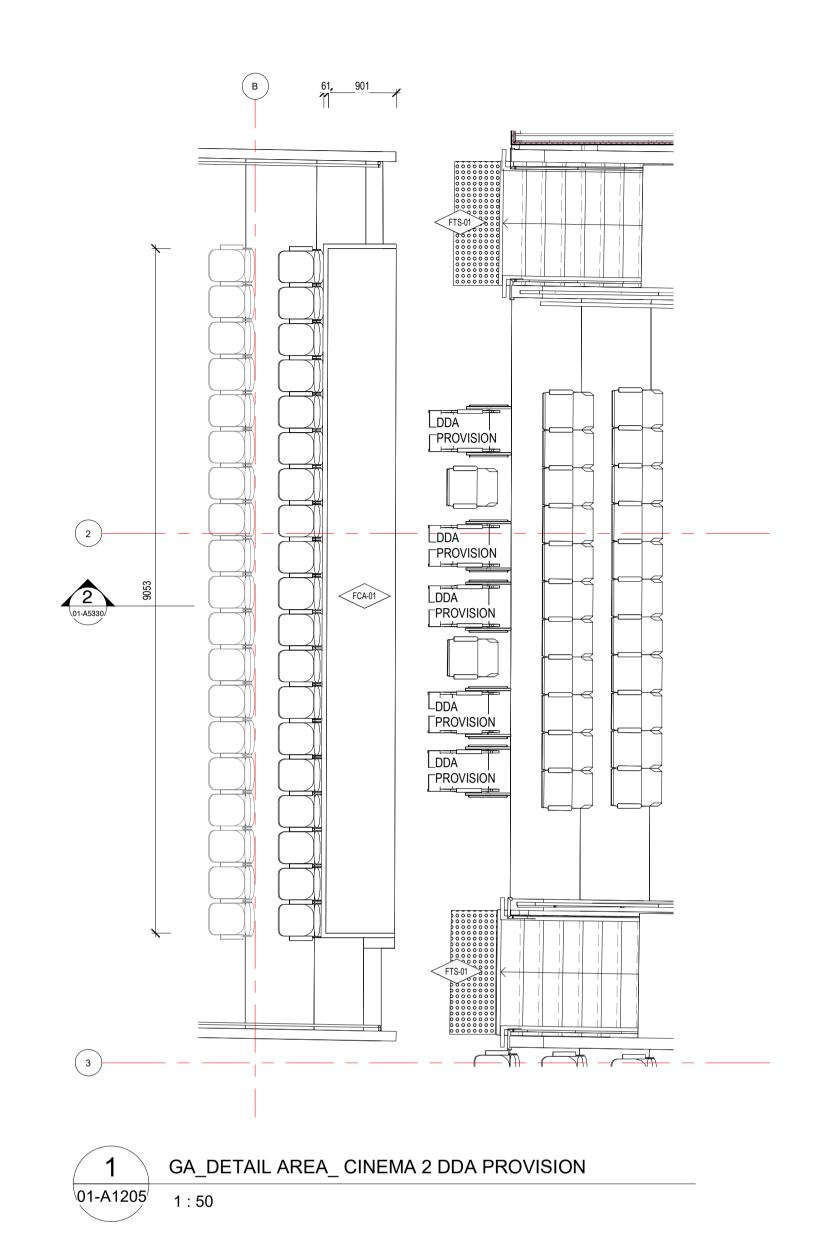
BFH

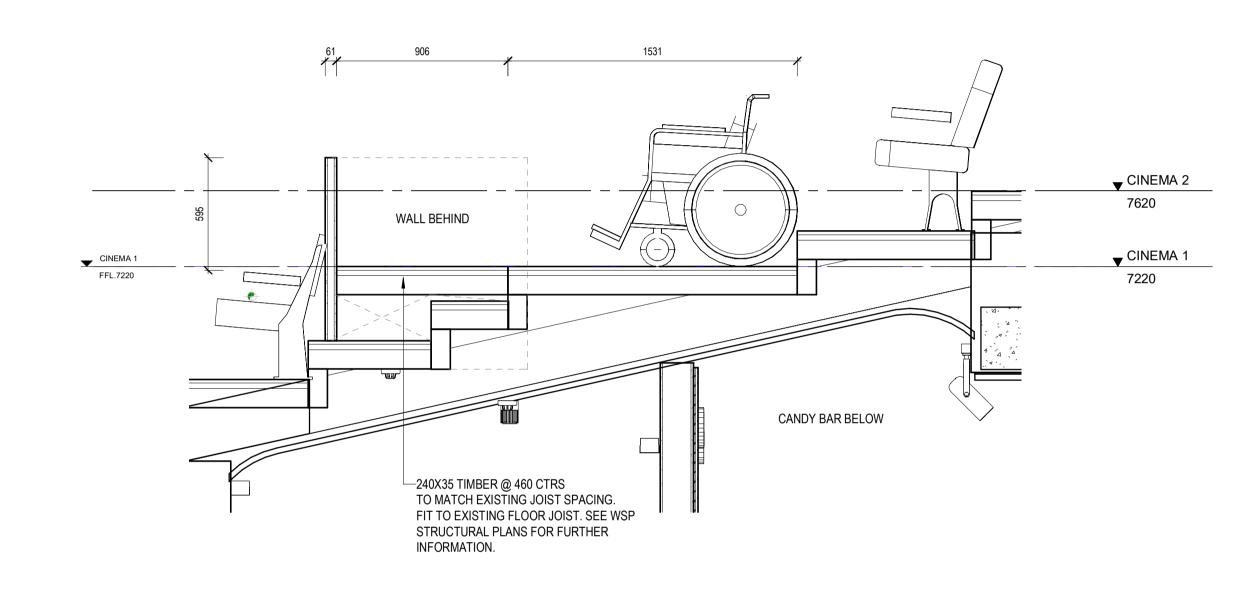
## **GENERAL NOTES**

- 1. CONTRACTOR & SUB-CONTRACTORS TO CO-ORDINATE BETWEEN ARCHITECTURAL, STRUCTURAL & SERVICES DOCUMENTATION, WITH ARCHITECTURAL DOCUMENTATION TO TAKE PRECEDENT FOR SETOUT.
- 2. CONTRACTOR & SUB-CONTRACTORS TO VERIFY ALL DIMENSIONS & CONFIRM ON SITE CONDITIONS RELATING TO ALL DIMENSIONS PRIOR TO COMMENCEMENT - DO NOT SCALE FROM DRAWING
- 3. SHOP DRAWINGS ARE TO BE SUPPLIED TO THE RELEVANT PARTIES & CONSULTANTS FOR REVIEW & APPROVAL PRIOR TO THE COMMENCEMENT OF ANY WORKS
- 4. THIS DRAWING IS TO BE READ IN CONJUNCTION WITH ALL ASSOCIATED SPECIFICATIONS, SCHEDULES & CONTRACT DOCUMENTS
- 5. MAKE GOOD ALL AFFECTED SURFACES & FINISHES INCLUDING ITEMS MARKED FOR REMOVAL &/OR RELOCATION

01-A5320 9







GA\_DETAIL SECTION\_CINEMA 2 DDA PROVISION 01-A1205

9 80% D&C Tender Issue ALL DIMENSIONS ARE IN MILLIMETERS. DO NOT SCALE DRAWINGS.
CHECK DRAWING IS TO SCALE BY MEASURING SCALE
BAR BELOW.
VERIFY ALL DIMENSIONS ON SITE BEFORE
COMMENCING ANY WORK, SHOP DRAWINGS, OR
ORDERING ANY MATERIALS.

0 10 20 30 40 50 60 70 80 90 100 mm

REASON FOR ISSUE

03/11/2023

Drawings Prefixed With **01-A####** = 'STAGE 1'
Drawings Prefixed With **02-A####** = 'LATER STAGES' Drawings Prefixed With **00-A####** = 'GENERAL' (COMMON TO ALL STAGES)

ARCHITECTURE LEVEL 11 / 522 FLINDERS LANE MELBOURNE VIC 3000 AUS t/ 03 8613 1888
e/ mail@armarchitecture.com.au w/ armarchitecture.com.au
ABN 22 476 949 399 **Victor Harbor Council** 

Civic Centre, 1 Bay Rd, Victor Harbor SA 5211

Centre 37-41 Ocean St, Victor Harbor SA 5211

Victor Harbor Arts and Cultural

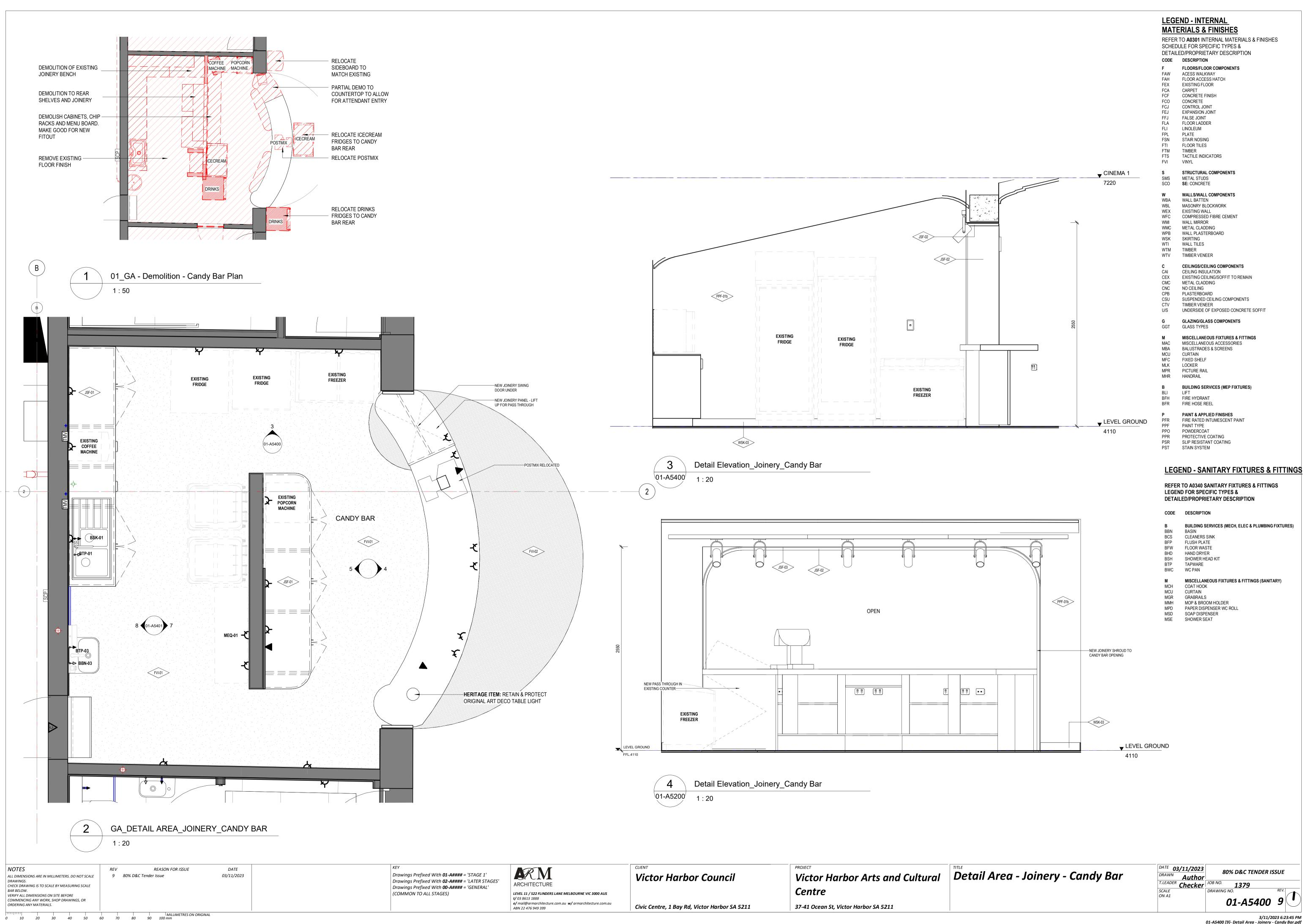
Detail Areas - Level 1 - Cinema 2

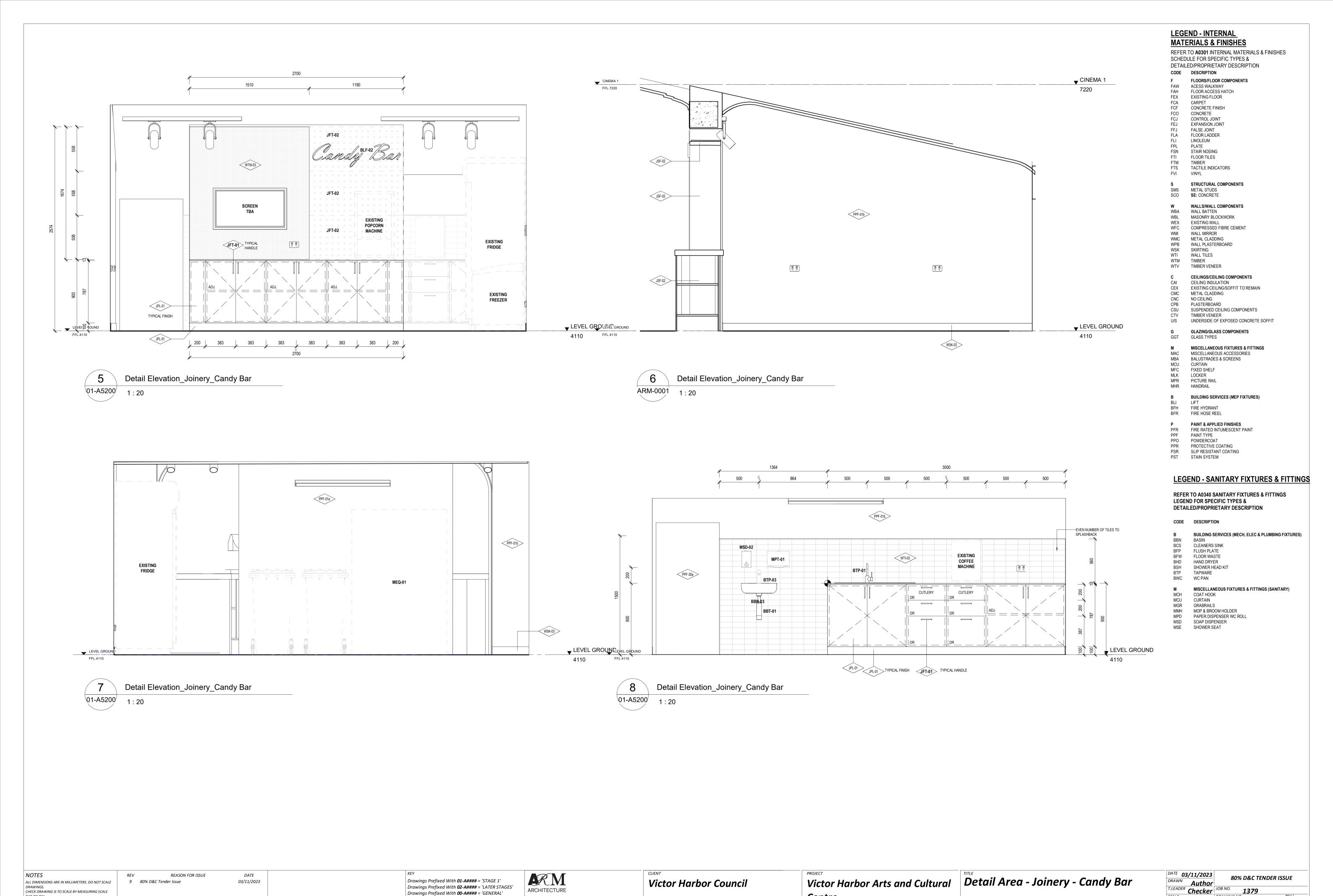
DATE 03/11/2023
DRAWN Author

T.LEADER Checker
SCALE ON A1

DATE 03/11/2023
80% D&C TEN
1379
DRAWING NO.
DRAWING NO. 80% D&C TENDER ISSUE

3/11/2023 6:23:33 PM 01-A5330 [9]- Detail Areas - Level 1 - Cinema 2.pdf Autodesk Docs://1379 Victor Harbor Arts and Culture Centre/1379\_AR\_VHACC\_BASE BUILDING\_MASTER.rvt





Centre

Civic Centre, 1 Bay Rd, Victor Harbor SA 5211

37-41 Ocean St, Victor Harbor SA 5211

ARCHITECTURE

t/ 03 8613 1888

ABN 22 476 949 399

LEVEL 11 / 522 FLINDERS LANE MELBOURNE VIC 3000 AUS

e/ mail@armarchitecture.com.au w/ armarchitecture.com.au

Drawings Prefixed With **00-A####** = 'GENERAL'

(COMMON TO ALL STAGES)

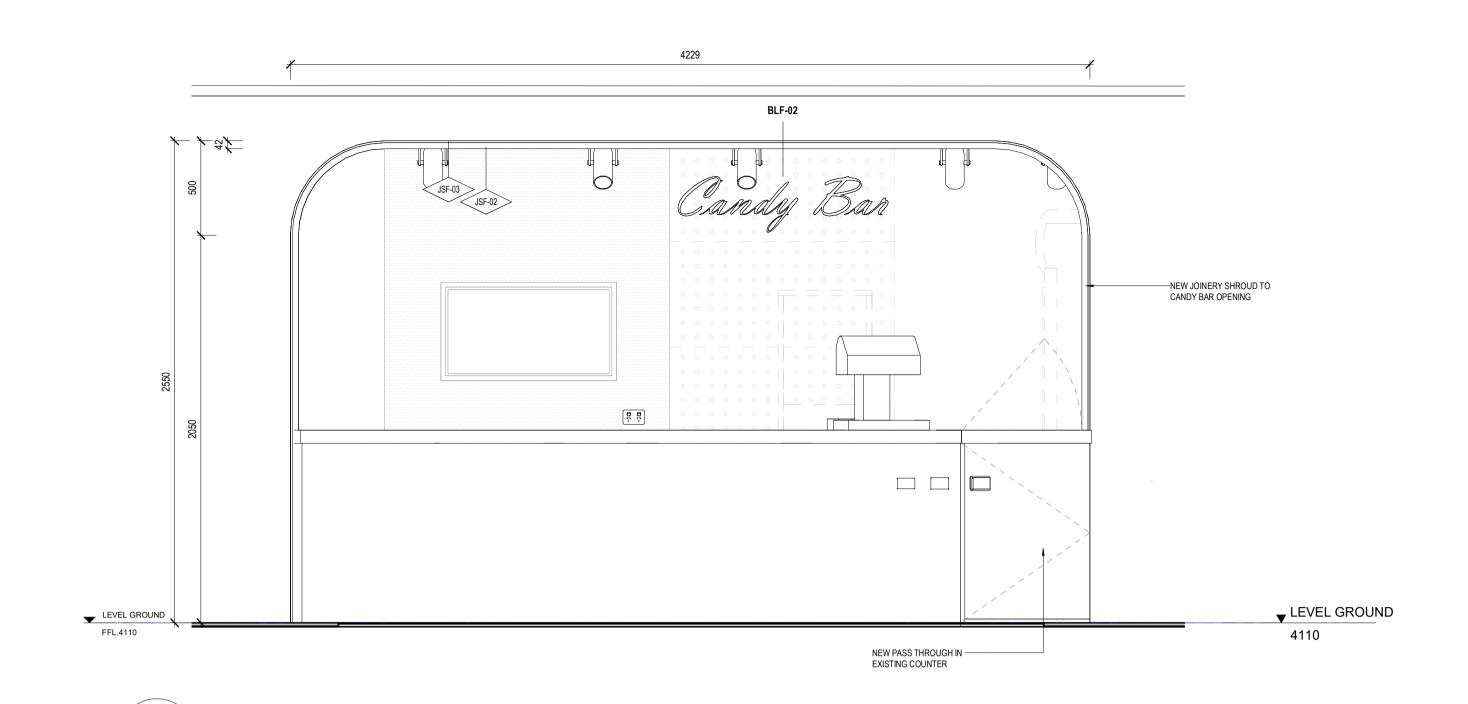
SCALE ON A1 3/11/2023 6:23:53 PM 01-A5401 [9]- Detail Area - Joinery - Candy Bar.pdf Autodesk Docs://1379 Victor Harbor Arts and Culture Centre/1379\_AR\_VHACC\_BASE BUILDING\_MASTER.rvt

1379

BAR BELOW.

VERIFY ALL DIMENSIONS ON SITE BEFORE

COMMENCING ANY WORK, SHOP DRAWINGS, OR




Detail Elevation\_Joinery\_Candy Bar

03/11/2023

ARM-0001

1:20



Detail 3D\_Joinery\_Candy Bar

FSN FTI FTS SMS SCO WBL WEX WFC WMI WMC WPB WSK WTI WTM WTV CEX MBA MCU MFC MLK MPR MHR BFH **LEGEND - SANITARY FIXTURES & FITTINGS** REFER TO A0340 SANITARY FIXTURES & FITTINGS LEGEND FOR SPECIFIC TYPES & DETAILED/PROPRIETARY DESCRIPTION CODE DESCRIPTION BCS BFP BFW BHD BSH BTP BWC

REASON FOR ISSUE 9 80% D&C Tender Issue ALL DIMENSIONS ARE IN MILLIMETERS. DO NOT SCALE DRAWINGS.
CHECK DRAWING IS TO SCALE BY MEASURING SCALE BAR BELOW. VERIFY ALL DIMENSIONS ON SITE BEFORE COMMENCING ANY WORK, SHOP DRAWINGS, OR ORDERING ANY MATERIALS.

0 10 20 30 40 50 60 70 80 90 100 mm

Drawings Prefixed With **01-A####** = 'STAGE 1' Drawings Prefixed With **02-A####** = 'LATER STAGES' ARCHITECTURE Drawings Prefixed With **00-A####** = 'GENERAL' (COMMON TO ALL STAGES) LEVEL 11 / 522 FLINDERS LANE MELBOURNE VIC 3000 AUS t/ 03 8613 1888 e/ mail@armarchitecture.com.au w/ armarchitecture.com.au ABN 22 476 949 399

**Victor Harbor Council** 

Civic Centre, 1 Bay Rd, Victor Harbor SA 5211

Centre 37-41 Ocean St, Victor Harbor SA 5211

Victor Harbor Arts and Cultural Detail Area - Joinery - Candy Bar

DATE 03/11/2023
DRAWN Author

T.LEADER Checker

SCALE
DATE 03/11/2023
80% Date 1. 80% D&C TENDER ISSUE 1379 SCALE ON A1

01-A5402 9

**LEGEND - INTERNAL MATERIALS & FINISHES** 

CODE DESCRIPTION

FEX

FCA FCF FCO

SCHEDULE FOR SPECIFIC TYPES & DETAILED/PROPRIETARY DESCRIPTION

> ACESS WALKWAY FLOOR ACCESS HATCH

EXISTING FLOOR

CONCRETE FINISH CONCRETE

CONTROL JOINT FALSE JOINT FLOOR LADDER LINOLEUM PLATE

STAIR NOSING FLOOR TILES

METAL STUDS

SE: CONCRETE

WALL BATTEN

EXISTING WALL

WALL MIRROR METAL CLADDING

SKIRTING WALL TILES TIMBER TIMBER VENEER

TACTILE INDICATORS

STRUCTURAL COMPONENTS

WALLS/WALL COMPONENTS

COMPRESSED FIBRE CEMENT

CEILINGS/CEILING COMPONENTS

EXISTING CEILING/SOFFIT TO REMAIN

SUSPENDED CEILING COMPONENTS

GLAZING/GLASS COMPONENTS

BALUSTRADES & SCREENS

PAINT & APPLIED FINISHES FIRE RATED INTUMESCENT PAINT

UNDERSIDE OF EXPOSED CONCRETE SOFFIT

MISCELLANEOUS FIXTURES & FITTINGS MISCELLANEOUS ACCESSORIES

BUILDING SERVICES (MEP FIXTURES)

BUILDING SERVICES (MECH, ELEC & PLUMBING FIXTURES)

MISCELLANEOUS FIXTURES & FITTINGS (SANITARY)

MASONRY BLOCKWORK

WALL PLASTERBOARD

**CEILING INSULATION** 

METAL CLADDING NO CEILING PLASTERBOARD

TIMBER VENEER

**GLASS TYPES** 

**CURTAIN** FIXED SHELF

LOCKER PICTURE RAIL

HANDRAIL

LIFT FIRE HYDRANT

FIRE HOSE REEL

PAINT TYPE POWDERCOAT PROTECTIVE COATING SLIP RESISTANT COATING

STAIN SYSTEM

**CLEANERS SINK** FLUSH PLATE FLOOR WASTE

HAND DRYER SHOWER HEAD KIT **TAPWARE** WC PAN

COAT HOOK CURTAIN **GRABRAILS** 

SHOWER SEAT

MOP & BROOM HOLDER PAPER DISPENSER WC ROLL SOAP DISPENSER

MCH MCU

MPD MSD MSE

TIMBER

VINYL

FLOORS/FLOOR COMPONENTS

REFER TO A0301 INTERNAL MATERIALS & FINISHES